Form No. 3323-200

Parts Catalog

For 16" Trimmer Model No. 51906—9900001 and Up Model No. 51907—9900001 and Up

Parts Catalog

TORO

Ordering Replacement Parts

To order replacement parts, please supply: the part number, the quantity, and the description of each part desired.

Understanding Reference Numbers

Each identified part in an illustration has a reference number. The reference number for a part also appears in the parts list, along with other information about the part.

This catalog uses two special reference number formats, one to indicate parts in a service assembly and another to indicate the quantity of a given part in an illustration.

Service Assembly Reference Numbers

Parts in service assemblies have reference numbers in the form **a:b.** The **a** represents the reference number of the entire service assembly and the **b** represents a sequential number unique to each part within the service assembly.

For example, a wheel assembly might be identified by reference number 6, the tire by 6:1, the valve by 6:2, and the wheel by 6:3. When you order the assembly identified by reference number 6, you receive all parts identified by reference numbers 6:1, 6:2, and 6:3. However, you may also order any part individually.

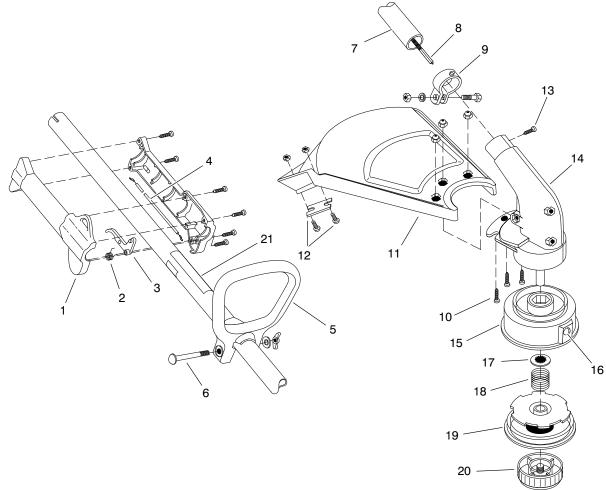
Reference numbers of this type appear in illustrations and in part lists.

Reference Numbers Indicating Quantity

In an illustration, if a reference number indicates more than one part, the reference number has the form nX y. The n represents the quantity of the part, the X is the multiplication symbol, and the y represents the reference number.

For example, in an illustration, the reference number **2X 37** means that two of the parts identified by reference number 37 are indicated.

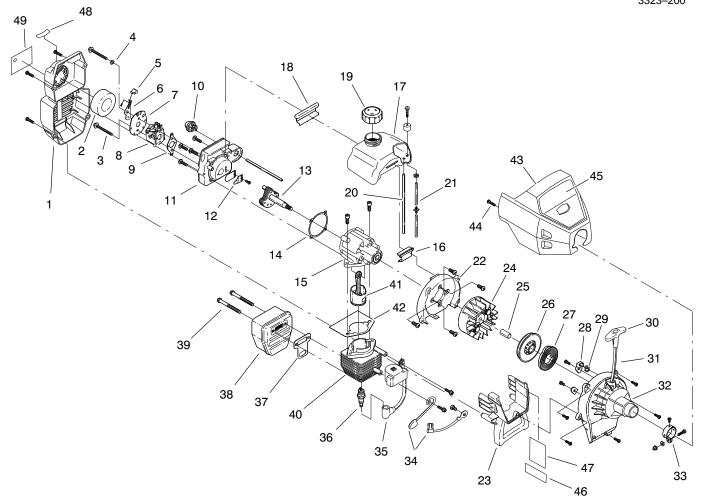
© The TORO Company — 1999 All Rights Reserved



Boom And Trimmer Assembly

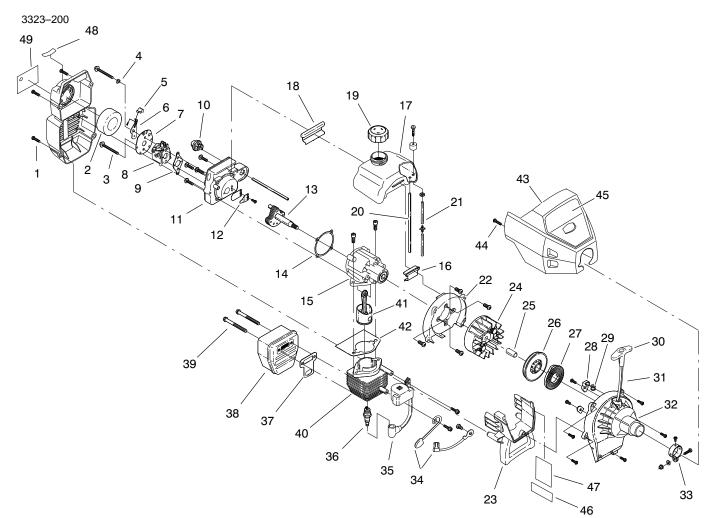
Ref. No.	Part No.	Qty.	Description	Ref. No.	Part No.	Qty.	Description
1	182093	1	Throttle Housing	**	610375	1	Line Replacement
			& Trigger ASM				(50 ft.)
2	610314	1	Spring–Throttle Trigger	**	88042	1	Reel/Line ASM
3	180975	1	Throttle Trigger	**	682075	1	Shoulder Harness
4	182092	1	Throttle Cable	**	66–2090	1	Toro 2–Cycle Oil
			Housing ASM	**	93–4471	1	Safety Glasses
5	145819	1	D–Handle				-
6	181587	1	D–Handle				
			Hardware ASM				
7	181507	1	Housing-Drive Shaft				
8	92-3236	1	Flexible Drive Shaft				
9	153597	1	Lower Clamp ASM				
10		3	Screw–Shield				
			Mounting ASM				
11	95–5230	1	Shield & Blade ASM				
12	682061	1	Blade ASM				
13	95–5765	1	Screw–Anti Rotation				
14	180549	1	Gearbox ASM				
15	153619	1	Outer Spool & Eyelet				
16	145566	1	Eyelet				
17	610660	1	Retainer				
18	610317	1	Spring				
19	610318	1	Inner Reel				
20	153066	1	Bump Knob ASM				
21	95–5297	1	Decal–Safety Symbols				

** Not Illustrated–Optional Accessories



Engine Assembly

Ref. No.	Part No.	Qty.	Description	Ref. No.	Part No.	Qty.	Description
1	182059	1	Cover ASM	21	682039	1	Fuel Line ASM
			(Includes Ref #2)	22	683065	1	Shroud ASM
2	180350	1	Filter- Air Cleaner	23	182064	1	Shroud Extension
3	180351	2	Carburetor Mounting	24	181867	1	Flywheel ASM
			Screw ASM	25	610303	1	Spacer
4	180226	1	Wavey Washer	26	181597	1	Pulley–Recoil ASM
5	182201	1	Choke Lever ASM	27	613102	1	Spring–Recoil
			(Includes Ref #6)	28	180930	1	Pulley–Retainer ASM
6	182202	1	Choke Knob & Screw	29	611061	1	Guide–Rope
7	182203	1	Choke Lever & Plate	30	181079	1	Pull Handle
			(Includes Ref #5)	31	613103	1	Rope
8	182062	1	Carburetor ASM	32	181687	1	Housing–Starter ASM
9	610675	1	Gasket–Carburetor	33	153597	1	Upper Člamp ASM
10	683974	1	Primer & Hose ASM	34	153611	1	Switch ASM
11	182063	1	Carburetor Mount ASM	35	181937	1	Module ASM
12	684451	1	Reed ASM	36	610311	1	Spark Plug
13	181866	1	Power Shaft ASM	37	182065	1	Gasket–Exhaust
14	612115	1	Gasket–Carb Mount	38	182066	1	Muffler ASM
15	181865	1	Crank Case ASM				(Includes Ref #39)
			(Includes Ref #13)	39	147575	2	Muffler Mounting
16	145308	1	Mounting Pad–Front				Bolt Assembly
17	181502	1	Fuel Tank ASM	40	181622	1	Cylinder ASM
			(Includes Ref #19–21)	41	684449	1	Piston & Rod ASM
18	612134	1	Mounting Pad–Rear	42	610674	1	Gasket–Cylinder
19	180000	1	Fuel Cap ASM	43	181500	1	Cover-Engine
20	181168	1	Fuel Line–Return				-



Engine Assembly (Continued)

				-			
Ref. No.	Part No.	Qty.	Description	Ref. No.	Part No.	Qty.	Description
44	180230	2	Screw–Engine Cover				
45	95–5086	1	Decal-Toro Housing				
46	95–5084	1	Decal–Warning,				
			Hot Surface				
47	95–5241	1	Decal–Carb				
48	95–5242	1	Decal–Choke Position				
49	95–5243	1	Decal–Fuel & Oil Mix				
*	180034	1	Hardware Kit–Engine				
*	180011	1	Gasket Kit–Engine				
*	180602	1	Repair Kit–Carburetor				
			(Walbro)				
*	180090	1	Repair Kit–Carburetor				
		1	(Zama)				
*	181069	1	Repair Kit–Diaphragm				
			Gasket (Walbro)				
*	180091	1	Repair Kit–Diaphragm				
			Gasket (Zama)				
*	180530	1	Piston Ring				
*	181863	1	Short Block ASM				
			(Includes Ref # 13, 15,				
			36, 40–42)				
*	181501	1	Screw Set–Starter				
			Housing				
*	95–5295	1	Card–Start Alert				
*	95–5294	1	Tag–Caution, Oil Mix				

* Items Not Illustrated