FORM NO. 3311-280

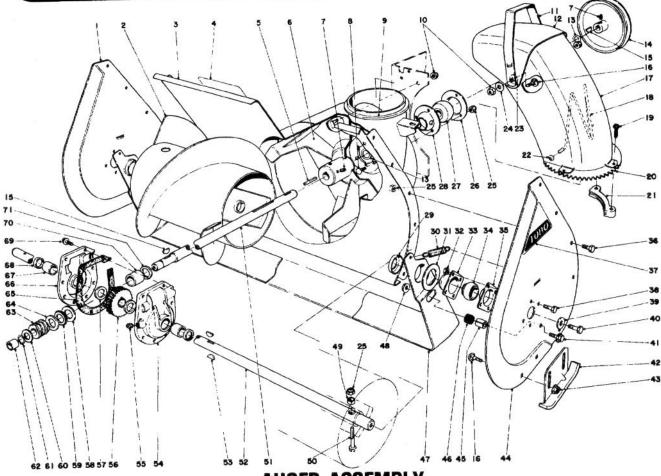
PARTS

CATALOG



MODEL NO. 38040-9000001 & UP MODEL NO. 38050-9000001 & UP

524 AND 724 SNOWTHROWERS

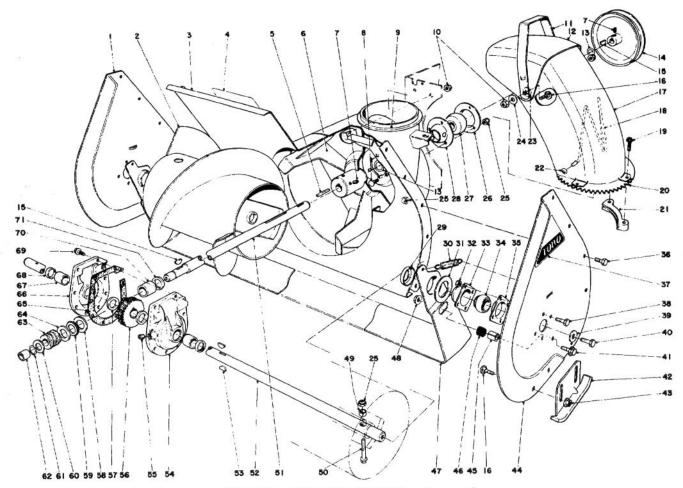


AUGER ASSEMBLY

Ref. No.	Part No.	Description	No. Used	Ref. No.	Part No.	Description	No. Used
1	20-1360	Sideplate Auger Right	1	14	20-1310	Pulley Impeller	1
2	26-6140	Auger Right	1	15	3257-23	Woodruff Key	2
	26-6150	Auger Left	1	16	3231-27	Carriage Bolt	6
3	26-6090	Auger Housing	1	17	20-1390	Chute	1
4	29-6350	Decal Auger Warning	1	18	12-2040	Wire Chute	1
5	6-8590	Key-Impeller	1	19	27-0210	Special Screw	4
6	20-1260	Impeller	1	20	20-1370	Swivel Gear Chute	1
7	3242-4	Set Screw	4	21	25-6140	Retainer Chute	2
8	3230-1	Carriage Bolt	3	22	3290-326	Pushnuts	2
9	17-5180	Ring Chute	1	23	20-4320	Washer Rubber	2
10	32152-2	Locknut	6	24	3290-340	Washer Belleville	2
11	20-1410	Handle Deflector	1	25	3296-29	Locknut	15
12	20-1400	Deflector Chute	1	26	26-6120	Bearing Flange Rear	1
13	3-0737	Thrust Washer	2	27	26-6100	Bearing Impeller	1

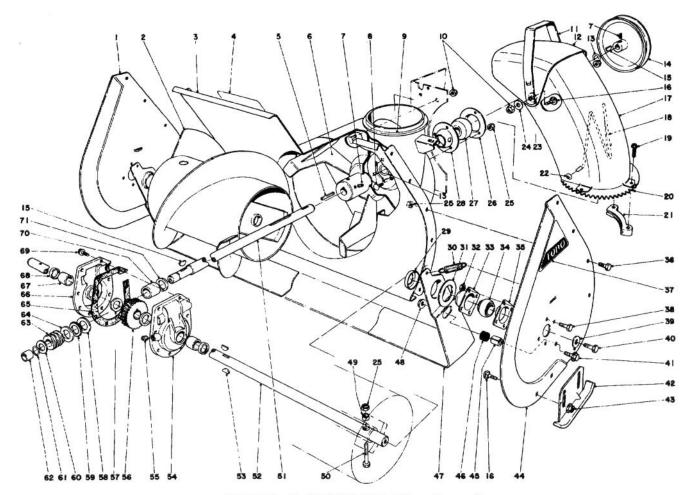
*Not Illustrated

COPYRIGHT © ALL RIGHTS RESERVED The Toro Company - 1978



AUGER ASSEMBLY (Continued)

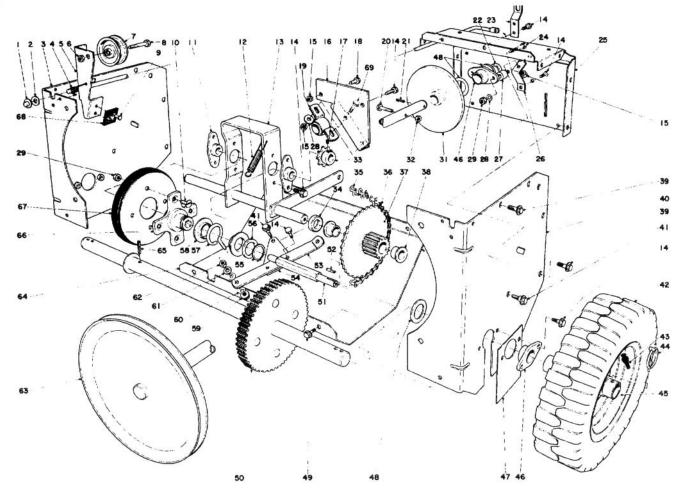
Ref. No.	Part No.	Description	No. Used	Ref. No.	Part No.	Description	No. Used
28	26-6110	Bearing Flange Front	1	49	25-5090	Spacer Auger Hub	2
29	26-6400	Positioner - Scraper Blade	2	50	17-7030	Bolt Auger	2
30	5.7290	Spring - Scraper Blade	2	51	36-2580	Shaft Impeller	1
31	20-0300	Spacer - Scraper Blade	2	52	20-1170	Shaft Auger	1
32	32152-4	Locknut	8	53	3257-33	Key Woodruff	2
33	20-0990	Bearing Flange Auger	2	54	37-8860	Gear Case (Incl. Ref. #67 & 68)	1
34	20-0980	Bearing Auger	2	55	281-1	Pipe Plug	1
35	20-1000	Bearing Flange Auger	2	56	5-7180	Gear Worm	1
36	322-2	Capscrew	10	57	252-71	Thrust Bearing	2
37	17-6500	Decal Auger Side Plate	2	58	252-78	Thrust Washer	1
38	321-3	Capscrew	8	59	252-76	Thrust Bearing	1
39	3-0750	Flat Washer	2	60	3-8664	Thrust Washer	1
40	323-6	Capscrew	2	61	32120-72	Retaining Ring	1
41	3234-11	Hex Flange Bolt	2	62	256-32	Bushing	1
42	20-2840	Skid	2	63	5-7170	Worm	1
43	3290-357	Flange Nut	4	64	252-77	Thrust Washer	1
44	20-1340	Sideplate Auger Left	1	65	19-8520	Gasket	1
45	25-5140	Standoff - Scraper Blade	2	66	37-8850	Gear Case (Incl. Ref. #67 & 68)	1
46	25-5150	Bumper - Scraper Blade	2	67	256-237	Bushing	2
47	20-1320	Scraper Blade	1	68	7-0045	Oil Seal	2
48	32128-21	Locknut	2	69	32144-11	Thread Form Screw	8



AUGER ASSEMBLY (Continued)

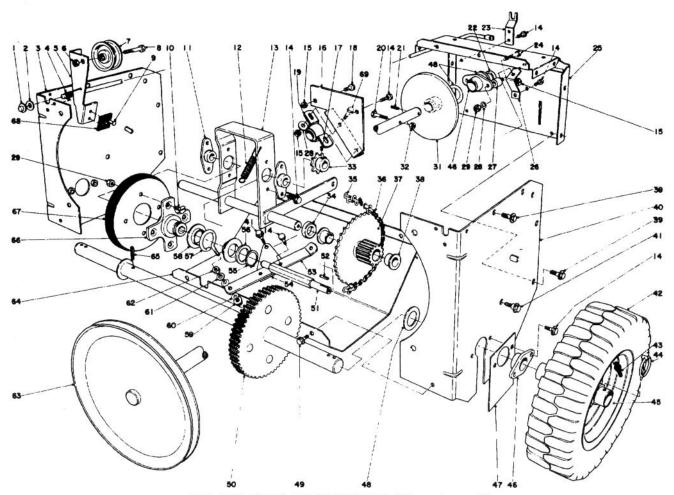
Ref. No.	Part No.	Description	No. Used	Ref. No.	Part No.	Description	No. Used
70 71 *	20-3210 237-87 19-7000	Bushing Seal Gear Case Assembly Complete	1 1 1	•	20-0690 25-9150	Drift Breaker Kit (Optional) Decal Replacement Serial Plate	1
	×						

*Not Illustrated



TRACTION ASSEMBLY

Ref. No.	Part No.	Description	No. Used	Ref. No.	Part No.	Description	No. Used
1	3290-383	Pushnut	1	23	20-1080	Support Clutch Rod	1
2	3256-25	Flat Washer	1	24	322-8	Capscrew	2
3	20-1420	Side Plate Traction	1	25	26-6360	Frame Center	1
4	20-1160	Torsion Spring Clutch	1	26	20-1760	Pivot Bracket	1
5	25-5950	Clutch Rod (Incl. Ref. #9 & 68)	1	27	26-6380	Standoff Drive Shaft	2
6	32146-2	Locknut	1	28	3256-23	Washer	4
7	3.4244	Idler Pulley	1	29	32146-5	Locknut	6
8	323-29	Capscrew	1	31	20-1550	Friction Plate	1
9	3295-23	Rivet	2	32	32152-4	Locknut	1
10	32108-94	Screw Flat Head	4	33	5-9820	Sprocket	1
11	20-1620	Bearing Friction Wheel	2	34	3-7384	Spacer	1
12	11-4640	Spring-Clutch Control	1	35	2710-6	Connecting Link	1
13	20-1580	Pivot Shaft	1	36	20-1810	Chain	1
14	32144-11	Screw Thread Forming	13	37	20-1640	Gear & Bushing (Incl. Ref. #38)	1
15	3296-29	Locknut	5	38	3-1506	Bushing-Flanged	2
16	36-9990	Bracket – Shaft Support	1	39	32144-15	Hex Hd. Thread Forming Screw	8
17	3245-32	Set Screw	2	40	20-1430	Side Plate Traction	1
18	322-2	Capscrew	2	41	11-8140	Shoulder Screw	3
19	36-9980	Bearing – Pillow Block	1	42	231-80	Tire	2
20	321-33	Capscrew	1	43	232-27	Valve Stem	2
21	32121.6	Roll Pin	1	44	3290-243	Klik Pin	2
22	26-6370	Spacer Drive Shaft	1				



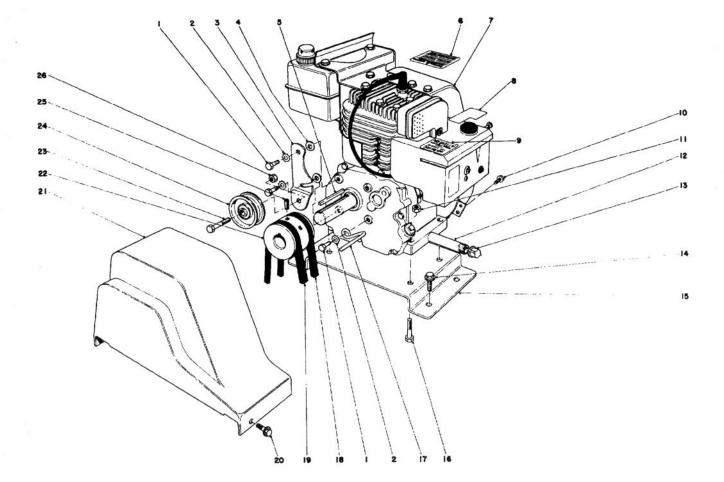
TRACTION ASSEMBLY (Continued)

Ref. No.	Part No.	Description	No. Used	Ref. No.	Part No.	Description	No. Used
45	20-1750	Wheel	2	60	3290-212	Spring Washer	2
46	20-1730	Bearing Axle	3	61	3256-45	Flat Washer	2
47	20-1720	Cover	1	62	32146-6	Nut	1
48	3-0737	Thrust Washer	5	63	22.7930	Drive Shaft	1
49	32144-10	Screw Thread Forming	4	64	20-1840	Lower Shield	1
50	20-1680	Axle & Gear	1	65	32121-9	Roll Pin	1
51	20-1630	Shaft Friction Wheel	1	66	20-3310	Hub Traction Disc	1
52	3-6168	Square Key	1	67	3-5461	Disc Assembly	1
53	20-1780	Linkage Shift	1	68	20-3100	Brake Pad	1
54	20-1770	Pivot Plate	1	69	322-3	Capscrew	2
55	32151-36	Snap Ring	1	t	20-9800	Tire Chain Kit	1
56	252-71	Thrust Bearing	1	•	6-9539	Loose Parts Kit	
57	11-8050	Slider Ring Collar	1			(Model 38040)	1
58	11-8080	Ring – Slider	2		6-9569	Loose Parts Kit	
59	32128-12	Flange Nut	1			(Model 38050)	1
1				*†	232-36	Tube (optional)	2

†Optional Equipment

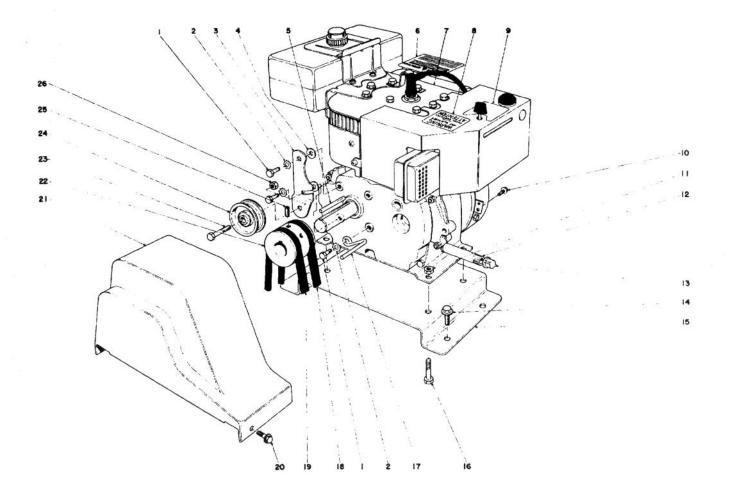
*Not Illustrated

.____.



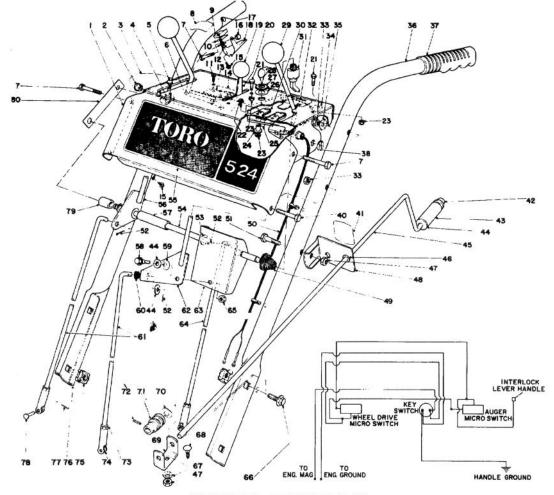
ENGINE ASSEMBLY (Model No. 38040)

Ref. No.	Part No.	Description	No. Used	Ref. No.	Part No.	Description	No. Used
1	3210-2	Capscrew	3	14	32144-15	Hex Form Screw	4
2	3255-8	Lockwasher	3	15	25-5990	Plate Engine Mounting	1
3	20-1800	Idler Arm	1	16	322-7	Capscrew	4
4	3256-23	Washer	2	17	17-5530	Belt Retainer	1
5	5-0930	Key	1	18	20-1820	V-Belt Traction	1
6	29-6380	Decal - Hazards Caution	1	19	26-9670	V-Belt Auger	1
7	221-570	Engine	1	20	32144-10	Screw Thread Forming	2
8	29-6410	Decal - Choke & Primer	1	21	20-1830	Belt Guard	1
9	29-6390	Decal - Hot Surface Warning	1	22	21-4100	Pulley	1
10	12-3270	Screw Thread Forming	1 1	23	323-29	Capscrew	1
11	3296-29	Locknut	4	24	3-4244	Idler Pulley	1
12	289-34	Pipe Nipple	1	25	3246-14	Set Screw	2
13	288-2	Pipe Cap	1	26	32146-2	Locknut	1
10							



ENGINE ASSEMBLY (Model No. 38050)

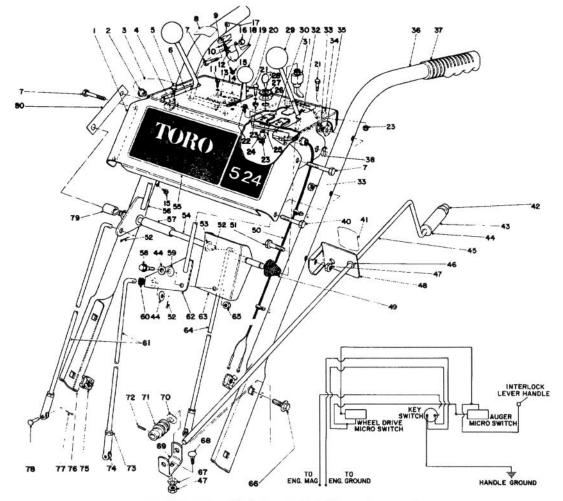
Ref. No.	Part No.	Description	No. Used	Ref. No.	Part No.	Description	No. Used
1	3210-2	Capscrew	3	14	32144-15	Hex Form Screw	4
2	3255-8	Lockwasher	3	15	25-5990	Plate Engine Mounting	1
3	20-1800	Idler Arm	1	16	322-2	Capscrew	4
4	3256-23	Washer	1	17	17-5530	Belt Retainer	1
5	5-0930	Key	1	18	20-1820	V-Belt Traction	1
6	29-6380	Decal - Hazards Caution	1	19	26-9670	V-Belt Auger	1
7	221-571	Engine	1	20	32144-10	Screw Thread Forming	2
8	29-6390	Decal - Hot Surface Warning	1	21	20-1830	Belt Guard	1
9	29-6420	Decal - Choke & Primer	1	22	21-4100	Pulley	1
10	12-3270	Screw Thread Forming	1	23	323-29	Capscrew	1
11	3296-29	Locknut	4	24	3-4244	Idler Pulley	1
12	289-34	Pipe Nipple	1	25	3246-14	Set Screw	2
13	288-2	Ріре Сар	1	26	32146-2	Locknut	1



HANDLE ASSEMBLY

Ref. No.	Part No.	Description	No. Used	Ref. No.	Part No.	Description	No. Used
1	23-2350	Escutcheon Plate	1	22	3251-4	Machine Screw	2
2	2410-33	Snap Bushing	1	23	32146-18	Locknut	6
3	25-5970	Wire Assembly	1	24	22-9740	Spacer Interlock	2
4	20-2810	Mounting Clip	1	25	22-9730	Spring Interlock	1
5	33-2270	Self Tapping Screw	1	26	3254-5	Lockwasher	1
6	3290-354	Clip	2	27	218-461	Hex Nut	1
7	321-11	Capscrew	4	28	33-2010	Key	2
8	29-6360	Decal - Safety Interlock	1	29	233-21	Knob	2
9	17-5680	Insulator - Interlock	1	30	22-9750	Slide Interlock	1
10	17-5690	Interlock Contact	1	31	29-5560	On - Off Switch	1
11	3290-313	Pan Head Machine Screw	4	32	29-6340	Decal Instruction	1
12	17-5700	Washer Insulator	1	33	32152-4	Locknut	4
13	12-3320	Switch Micro	2	34	2412-51	Clamp	2
14	22-7950	Switch Mounting Pad	1	35	3290-257	Washer - Pyramidal	2
15	33-2270	Screw Self Tapping	2	36	25-6040	Handle Lift	1
16	32111-7	Nut Acorn	1	37	6-0450	Handle Grip	2
17	17-5720	Spring Interlock	1	38	32151-43	Klip Ring	2
18	27-0450	Lever Interlock	1	40	321-9	Capscrew	1
19	233-36	Knob	1	41	29-6370	Decal - Chute Direction	1
20	25-7850	Throttle Control (Model 38040)	1	42	3290-320	Push-On Speed Nut	1
	17-5520	Throttle Control (Model 38050)	1	43	20-2060	Chute Control Grip	1
21	32140-99	Hex Sems Screw	4	44	3256-24	Washer	3

*Not Illustrated

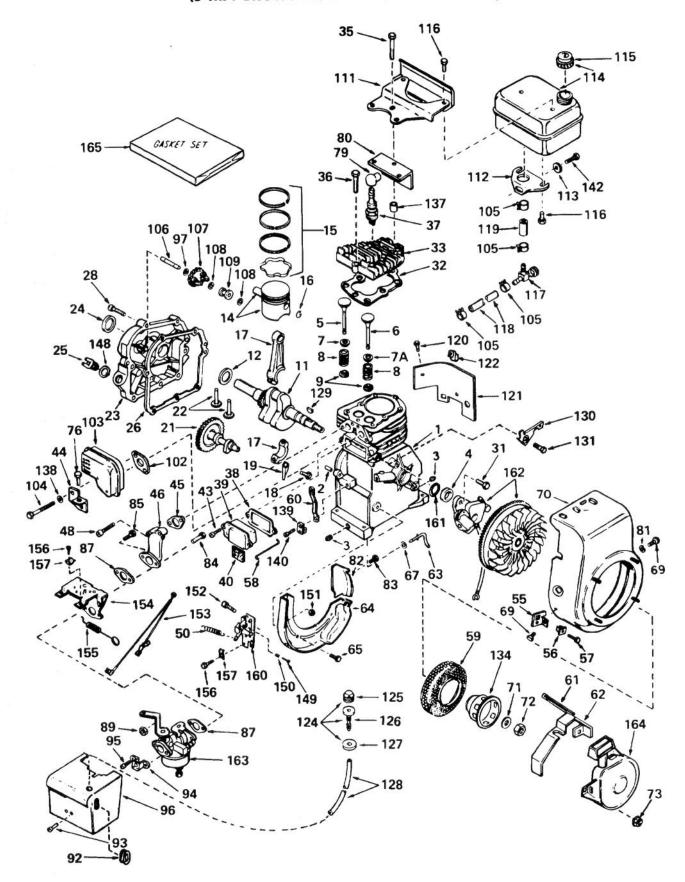


HANDLE ASSEMBLY (Continued)

Ref. No.	Part No.	Description	No. Used	Ref. No.	Part No.	Description	No. Used
45	17-5750	Rod - Chute Control	1	61	20-1980	Control Rod - Speed Select	2
46	256-249	Nyliner	1	62	20-2020	Shift Lever	1
47	3296-29	Locknut	2	63	20-2010	Bracket Shift	1
48	6-3069	Chute Control Rod Mounting		64	20-1970	Control Rod - Traction	1
		(Incl. Ref. #41 & 46)	1	65	32152-1	Locknut	1
49	17-5630	Spring Conical	1	66	3234-1	Hex Flange Screw	4
50	25-5980	Wire Harness Interlock	1	67	3290-238	Washer Pyramidal	1
51	322-7	Capscrew	1	68	3230-1	Carriage Bolt	1
52	3272-6	Cotter Pin	3	69	11-7110	Worm Bracket	1
53	3256-25	Washer	2	70	3290-212	Spring Washer	1
54	20-1910	Pivot Rod	1	71	8-8600	Worm Chute	1
55	22-9720	Decal Escutcheon		72	32121-50	Roll Pin	1
		(Model 38040)	1	73	3220-3	Jam Nut	3
*	22-9760	Decal Escutcheon		74	5-0865	Clevis	3
		(Model 38050)	1	75	3290-398	Retainer Nut	4
56	20-1920	Lever	1	76	25-6030	Handle Right	1
57	28-5660	Spacer Shift Lever	1	77	3272-5	Cotter Pin	3
58	11-8140	Shoulder Screw	1	78	283-1	Clevis Pin	3
59	3290-213	Spring Washer	1	79	28-5670	Spacer Auger Lever	1
60	237-89	Rubber Grommet	1	80	25-9760	Strap Escutcheon Support	1

*Not Illustrated

ENGINE, TECUMSEH MODEL NO. HS50-67074B (5 H.P. SNOWTHROWER MODEL NO. 38040)

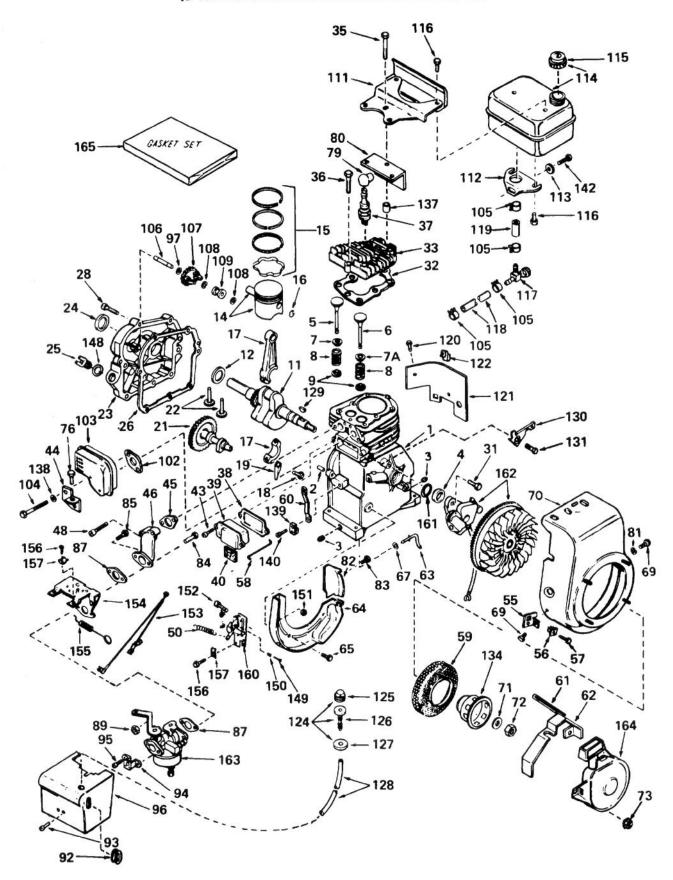


ENGINE, TECUMSEH MODEL NO. HS50-67074B (5 H.P. SNOWTHROWER MODEL NO. 38040)

Ref. No.	Part No.	Description	No. Used	Ref. No.	Part No.	Description	No Use
1	33674	Cylinder Assy. (Incl.		38	*31619	Gasket, Valve Spring Cover	1
		Nos. 2, 3 & 4)	1	39	31337	Breather Assy. (Incl.	
2	26727	Pin, Dowel	2			Nos. 38 & 40)	1
3	27642	Plug, Sq. Hd. (Oil Drain)	2	40	31410	Element, Breather	1
4	32600	Seal, Oil	1	43	650128	Screw, Fil. Slotted Hd. Sems	2
5	32644	Valve, Intake (Std.)		44	33333	Bracket, Carburetor Cover	1
5	02011	(Incl. Nos. 7, 8 & 9)	1	45	*33673	Gasket, Intake	
5	32645	Valve, Intake (1/32" oversize)		46	33691	Pipe, Intake	1
5	52045	(Incl. Nos. 7, 8 & 9)	1	48	650664	Screw, Phil. Fil. Hd. Mach. Sems	
6	29313B	Valve, Exhaust (Std.)		50	31426	Spring, Extension	
0	293130	(Incl. Nos. 7A, 8 & 9)	1	55	34126		
0	002150			55	28545	Bracket, Grommet Mounting	1
6	29315B	Valve, Exhaust (1/32" oversize)				Grommet, Plastic	1
-	04074	(Incl. Nos. 7A, 8 & 9)	1	57	650643	Screw, Phil. Pan. Hd.	
7	31671	Cap, Upper Valve Spring		50		Thread Forming	1
		(Intake)	1	58	32698	Link, Governor-to-Throttle	1
7A	33678	Cap, Upper Valve Spring	100	59	33668	Screen, Starter Cup	1
		(Exhaust)	1	60	32871	Lever, Governor	1
8	31672	Spring, Valve	2	61	32576	Seal, Snow Guard	1
9	31673	Cap, Lower Valve Spring	2	62	34127	Guard, Starter	1
11	33675	Crankshaft Assy.	1	63	31334	Rod, Governor	1
12	32323	Washer, Thrust	1	64	133342	Baffle, Blower Housing	1
14	33562	Piston & Pin Assy. (Incl.		65	650561	Screw, Phil. Hex Hd. Sems	1 2
	1	2 of No. 16) (Std.)	1	67	28277	Washer, Flat	1
14	33563	Piston & Pin Assy. (Incl.		69	29212	Screw, Hex Slotted Hd. Sems	
		2 of No. 16) (.010 oversize)	1	70	33663A	Housing, Blower	1
14	33564	Piston & Pin Assy. (Incl.	10000	71	650763	Washer, Belleville	1
3.8		2 of No. 16) (.020 oversize)	1	72	650607	Nut, Flywheel	1
15	33567	Ring Set, Piston (Std.)	1	73	29752	Nut & Lockwasher	
15	33568	Ring Set, Piston (.010 oversize)	1	76	650735	Screw, Hex Hd. Sems	
15	33569	Ring Set, Piston (.020 oversize)	1	79	610118	Cover, Spark Plug	1
16	20381	Ring, Piston Pin Retaining	2	80	33344		1
			2			Baffle, Heat	1 3
17	33661	Rod Assy., Connecting		81	650168	Washer, Flat	1
40	000000	(Incl. Nos. 18 & 19)	1	82	33341	Extension, Baffle	1
18	32610A	Screw, Connecting Rod	2	83	650701	Screw, Phil. Hex Washer Hd.	
19	32654	Dipper, Oil	1			Self-Drilling	1
21	33158	Camshaft (Compression Release)		84	6202	Screw, Hex Hd. Cap	1
22	27241	Lifter, Valve	2	85	650601	Screw, Phil. Fil. Hd.	1
23	32700A	Cover, Cylinder (Incl. Nos.		87	*26756	Gasket, Carburetor	2
		24, 25, 106 & 148)	1	89	29752	Nut & Lockwasher	2
24	27897	Seal, Oil	1	92	34213	Grommet, Carburetor Cover	1
25	27625	Plug, Oil Filler (Incl. No. 148)	1	93	650257	Screw, Phil. Pan Hd. Sems	2
26	*27677	Gasket, Cylinder Cover	1	94	32398	Bracket, Carburetor Cover	1
28	30564	Screw, Hex Hd. Cap Sems	7	95	28820	Screw, Phil. Fil. Hd. Mach. Sems	2
31	650489	Screw, Hex Hd. Sems	2	96	34134	Cover, Carburetor	1
32	*33554	Gasket, Cylinder Head	1	97	30590A	Washer, Flat	1
33	33016	Head, Cylinder	1	102	*33670	Gasket, Muffler	1
35	650694A	Screw, Hex Washer Hd.	5	103	33697	Muffler	1
36	6021A	Screw, Hex Washer Hd.	3	104	650327	Screw, Fil. Slotted Hd. Sems	
37	33636	Plug, Spark (Champion J-8 or	-	105	26460	Clamp, Fuel Line	
		equivalent) Except for Canada	1	106	30574	Shaft, Mechanical Governor	1
37	34251	Resistor Spark Plug (Canadian	284	100	30591	Gear Assy., Governor (Incl.	'
37	Canada	Regulations require RJ-17LM			30591		Ι.
	Canada			100	20102	No. 97)	
		Resistor Spark Plug)	1	108	29193	Ring, Retaining	

tin original production the speed control assembly is riveted to the blower housing baffle. Replacement speed control assembly includes screws and nuts for mounting. Replacement baffle has threaded holes.

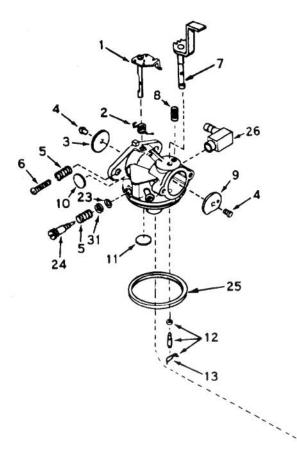
ENGINE, TECUMSEH MODEL NO. HS50-67074 B (Continued) (5 H.P. SNOWTHROWER MODEL NO. 38040)

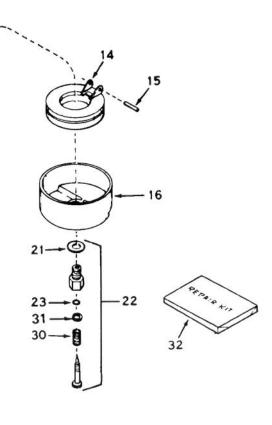


ENGINE, TECUMSEH MODEL NO. HS50-67074 B (Continued) (5 H.P. SNOWTHROWER MODEL NO. 38040)

lef. Io.	Part No.	Description	No. Used	Ref. No.	Part No.	Description	No. Used
09	30588A	Spool, Governor	1	140	650548	Screw, Hex Slotted Washer Hd.	1
111	28371B	Bracket, Fuel Tank - Upper	1	142	650805	Screw, Hex Hd. w/Belleville	
112	32762	Bracket, Fuel Tank - Lower	1			Washer	1
113	650675	Washer, Flat	1	148	*29673	Gasket, Oil Filler	1
114	33120	Tank Assy., Fuel (Incl.		149	650549	Screw, Fil. Slotted Hd. Mach.	1
	55120	Nos. 115 & 116)	1	150	31342	Spring, Compression	1
15	30998B	Cap, Fuel Tank	1	151	†30322	Nut & Lockwasher	2
16	650665	Screw, Hex Hd. Sems	4	152	t650139	Screw, Fil. Slotted Hd. Sems	2
17	32961	Valve, Fuel Shut-Off	1	153	34241	Wire, Ground	1
18	30705	Line, Fuel	1	154	34123	Bracket, Speed Control	1
19	29774	Line, Fuel	11	155	34125	Control, Choke	1
	650128	Screw, Fil. Slotted Hd. Sems		156	28942	Screw, Hex Hd. Slotted Sems	2
20	29745	Extension, Blower Housing	11	157	27793	Clip, Conduit	2
21		Clip, Hi-Tension	1	160	133879A	Bracket Assy., Control (Incl.	
22	27275		1.1	100	1330734	Nos. 149, 150, 151 & 152)	1
24	32182	Primer Assy. (Incl. Nos.		161	33876	Gasket, Stator	1
	00100	125, 126 & 127)	1	161	610944A	Magneto (The complete mag-	1
25	32183	Bulb, Primer	1	102	010944A	-	
26	32184	Body, Primer	1			neto is not available as an	
27	32312	Retainer, Primer Bulb	1			assembly. The magneto num-	1
28	32180A	Line, Primer	1			ber is shown for reference	1
29	610951	Key, Flywheel	1			purposes only. Order com-	
30	34212	Bracket, Hold Down	1			ponent parts individually,	
31	650768	Screw, Hex Hd. Thread				as shown in parts list.)	
		Forming w/Conical Washer	1	163		Carburetor (Incl. 1 of No. 87)	
34	33667	Cup, Starter	1	164		Starter Assy., Rewind	1
137	28212	Spacer	2	165	33683	Gasket Set (Incl. items	1
138	16644	Washer	2		1	marked *)	1
139	31335	Clamp, Governor Lever	1				
					1		
			1 1				
			1				
	1						
	1						
	(
		8 8					
	1			1.1			

tin original production the speed control assembly is riveted to the blower housing baffle. Replacement speed control assembly includes screws and nuts for mounting. Replacement baffle has threaded holes.

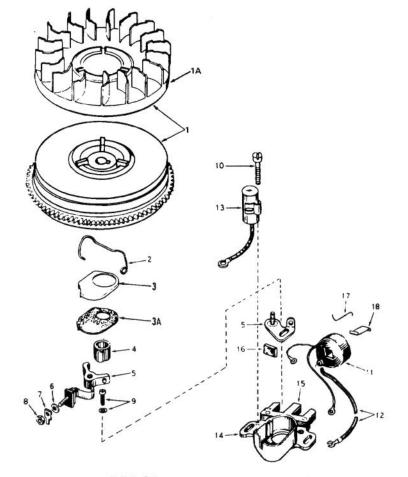




CARBURETOR NO. 631916 (5 H.P. SNOWTHROWER MODEL NO. 38040)

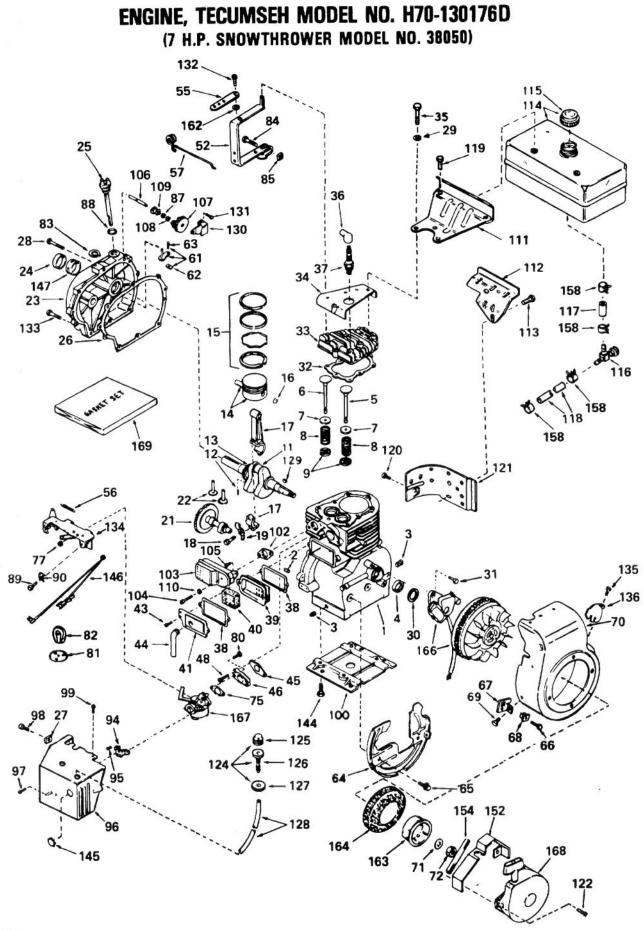
Ref. No.	Part No.	Description	No. Used	
1	631615	Shaft & Lever Assy., Throttle	1	
2	631279	Spring, Throttle Return	1	
3	631036	Shutter, Throttle	1	
4	650506	Screw	2	
5	630766	Spring, Idle Regulating Screw	2	
6	650417	Screw, Idle Regulating	1	
7	631908	Shaft & Lever Assy., Choke	1	
8	630735	Spring, Choke Stop	1	
9	631815	Shutter, Choke	1	
10	*630748	Plug, Welch	1	
11	*631027	Plug, Welch	1	
12	*631021	Inlet Needle, Seat & Clip Assy.		
		(Incl. No. 13)	1	
13	631022	Clip, Inlet Needle	1	
	*			

Ref. No.	Part No.	Description	No. Used
14	631023	Float, Carburetor	1
15	*631024	Shaft, Float	1
16	631867	Bowl, Float	1
21	27110	Gasket, Bowl-to-Body	1
22	*31839	Adjustment Screw Assy., Main (Incl. Nos. 21, 23, 30 & 31)	1
23	*630740	"O" Ring, Adjustment Screw	2
24	*631078	Screw, Idle Adjustment	1
25	*631028	Gasket, Bowl-to-Body	1
26	631807	Fitting, Fuel Inlet	1
30	630738	Spring, Main Adjustment Screw	1
31	630739	Washer, Flat	2
32	31840	Repair Kit (Incl. Items Marked *)	1



MAGNETO NO. 610944A (5 H.P. SNOWTHROWER MODEL NO. 38040)

Ref. No.	Part No.	Description	No. Used	Ref. No.	Part No.	Description	No. Used
1	Part No. 33701B 610933 30551 610947 610950 30992 30547A 610385 33356 610408 29181 610593 30560A	Description Flywheel (Incl. Nos. 1A, 3 & 3A) Fan Spring, Breaker box dust cover Cover, Dust Gasket, Dust cover Cam, Breaker Contact Assy., Breaker Washer, Terminal Tab, Ground terminal Nut, Terminal Screw & Washer, Breaker Screw, Condenser Coil Assy. (Incl. No. 12)	Used		Part No. 30554 30548A 30545 30561B 30549 31311 29629	Description Wire, Lead Condenser Core & Plate Stator Assy. (Incl. Nos. 2, 3, 3A 5 thru 14 & 16 thru 18) Felt, Cam wiper Clip, Coil locking Spring, Coil wedge *The complete magneto is not available as an assembly. The magneto number is shown for reference purposes only. Orde component parts individually,	Used 1 1 1 1 1 1 1 1
-						as shown in parts list.	

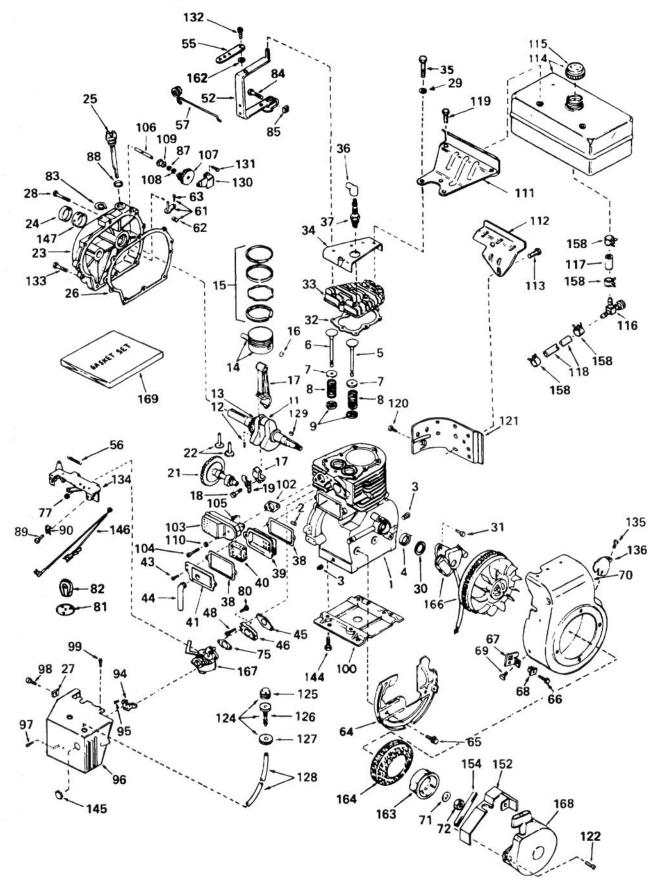


ENGINE, TECUMSEH MODEL NO. H70-130176D (7 H.P. SNOWTHROWER MODEL NO. 38050)

Ref. No.	Part No.	Description	No. Used
1	32586B	Cylinder Assy. (Incl.	
		Nos. 2, 3 & 4)	1
2	27652	Pin, Dowel	2
3	27642	Plug, Sq. Hd. Pipe (Oil Drain)	2
4	32630	Seal, Oil	1
5	32783	Valve, Intake (Std.)	
		(Incl. No. 9)	1
5	32784	Valve, Intake (1/32" oversize)	
		(Incl. No. 9)	1
6	27878A	Valve, Exhaust (Std.)	
		(Incl. No. 9)	1
6	27880A	Valve, Exhaust (1/32" oversize)	
		(Incl. No. 9)	1
7	27882	Cap, Upper Valve Spring	2
8	27881	Spring, Valve	2
9	32581	Cap, Lower Valve Spring	2
11	32587	Crankshaft Assy. (Incl.	
		Nos. 12 & 13)	1
12	29783	Pin, Crankshaft Gear	1
13	27884	Gear, Crankshaft	1
14	32592	Piston & Pin Assy. (Incl. 2 of	
		No. 16) (Std.)	1
14	32593	Piston & Pin Assy. (Incl. 2 of	
		No. 16) (.010 oversize)	1
14	32594	Piston & Pin Assy. (Incl. 2 of	
		No. 16) (.020 oversize)	1
15	32595	Ring Set, Piston (Std.)	1
15	32596	Ring Set, Piston (.010 oversize)	1
15	32597	Ring Set, Piston (.020 oversize)	1
16	27888	Ring, Piston Pin Retaining	2
17	32591C	Rod Assy., Connecting (Incl.	
		Nos. 18 & 19)	1
18	650662A	Bolt, Connecting Rod	2
19	34242	Dipper, Oil	1
21	32115	Camshaft (Mechanical Com-	
1000000		pression Release)	1
22	34034	Lifter, Valve	2
23	31303B	Cover, Cylinder (Incl. Nos.	
		24, 106 & 147)	1
24	28427	Seal, Oil	1
25	31297	Dipstick, Oil (Incl.	
	-	No. 88)	1
26	*30684	Gasket, Cylinder Cover	1
27	650764	Nut, "U" Type	1
28	650488	Screw, Hex Hd. Sems	7
29	650691	Washer, Flat	1
30	33876	Gasket, Stator	1
31	650489	Screw, Hex Hd. Sems	2
32	*32631	Gasket, Cylinder Head	1
33	30938A	Head, Cylinder	1
34	30939A	Cover, Cylinder Head	1
35	650697A	Screw, Hex Washer Hd.	8
36	610118	Cover, Spark Plug	1

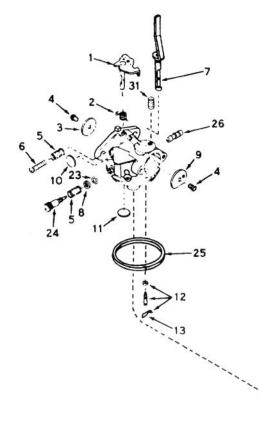
Ref. No.	Part No.	Description	No. Used
37	33636	Plug, Spark (Champion J-8 or	
		equivalent) Except for	
		Canada	1
37	34251	Resistor Spark Plug (Canadian	
	Canada	Regulations require RJ-17LM	
		Resistor Spark Plug)	1
38	*27896	Gasket, Valve Spring Cover	2
39	28423	Body Assy., Breather	1
40	28424	Element, Breather	1
41	28425	Cover, Valve Spring	1
43	650128	Screw, Fil. Slotted Hd. Sems	2
44	27627	Tube, Breather	1
45	*27915	Gasket, Intake	1
46	30195A	Flange, Carburetor (Incl.	
		Nos. 77 & 80)	1
48	30196	Screw, Fil. Hd. Mach. PCR	2
52	32326A	Lever, Governor	1
55	30205	Bracket, Governor Adjusting	1
56	30826	Spring, Extension	1
57	30824	Link, Governor-to-Throttle	1
61	30699C	Rod Assy., Governor (Incl.	
		Nos. 62 & 63)	1
62	30700	Yoke, Governor	1
63	650494	Screw, Phil. Fil. Hd. Sems	1
64	29536	Baffle, Blower Housing	1
65	650561	Screw, Phil. Hex Hd. Sems	2
66	650643	Screw, Phil. Pan Hd.	
		Thread Forming	1
67	34126	Bracket, Grommet Mounting	1
68	28545	Grommet, Plastic	1
69	29747A	Screw, Hex Hd. Cap Sems	2
70	32158C	Housing, Blower (Incl.	
		Nos. 135 & 136)	1
71	650490	Washer, Belleville	1
72	8116	Nut, Crankshaft	1
75	*31688	Gasket, Carburetor	1
77	29752	Nut & Lockwasher	2
80	650572	Screw, Phil. Flat Hd. Sems	2
81	34132	Plate, Choke Indicator	1
82	32410	Knob, Speed Control	1
83	29642	Ring, Retaining	1
84	29826	Screw, Hex Slotted Washer	
-		Hd. Mach.	1
85	29216	Nut, Square	1
87	30590A	Washer, Flat	1
88	*29673	Gasket, Oil Dipstick	1
89	28942	Screw, Hex Slotted Hd. Sems	1
90	27793	Clip, Conduit	1
94	32398	Bracket, Carburetor Cover	1
95	28820	Screw, Phil. Fil. Hd. Mach. Sems	2
96	34217	Cover, Carburetor	1
97	650257	Screw, Phil. Pan Hd. Sems	2
98	650760	Screw, Phil. Pan Hd.	1

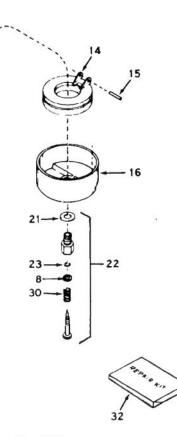
ENGINE, TECUMSEH MODEL NO. H70-130176D (Continued) (7 H.P. SNOWTHROWER MODEL NO. 38050)



ENGINE, TECUMSEH MODEL NO. H70-130176D (Continued) (7 H.P. SNOWTHROWER MODEL NO. 38050)

Ref. No.	Part No.	Description	No. Used		Ref. No.	Part No.	Description	No. Used
99	650765	Screw, Hex Washer Hd. Self-Tap	1	1 [130	31843A	Bracket, Governor Gear	1
	29538	Base, Engine Mounting	1		131	28763	Screw, Hex Washer Hd.	
102	*27930	Gasket, Muffler	1				Thread Forming	2
	32401	Muffler	1		132	650548	Screw, Hex Slotted Washer Hd.	1
104	650694	Screw, Hex Hd. Cap	1		133	650493	Screw, Hex Hd. Sems	1
105	30196	Screw, Fil. Hd. Mach. PCR	1		134	33108A	Control Assy., Remote Speed	
106	31845	Shaft, Mechanical Governor	1				(Incl. No. 56)	1
107	30591	Gear Assy., Governor (Incl.			135	650736	Screw, Phil. Pan Hd.	1
		No. 87)	1		136	33013	Cover, Starter Bubble	1
108	29193	Ring, Retaining	1		144	650542	Screw, Hex Hd. Cap	4
109	30588A	Spool, Governor	1		145	31291	Plug, Cover	1
110	26073	Washer, Flat	1		146	34240	Wire, Ground	1
111	34159	Plate, Fuel Tank Mounting	1		147	31546	Bushing, Crankshaft	1
112	34158	Bracket, Fuel Tank Mounting	1		152	34127	Guard, Starter	1
113	650561	Screw, Phil. Hex Hd. Sems	1		154	32576	Seal, Snow Guard	1
114	34156	Tank Assy., Fuel (Incl. No. 115)	1		158	26460	Clamp, Fuel Line	4
115	30998B	Cap, Fuel Tank	1		162	29918	Lockwasher, No. 8 E.T.	1
116	32961	Valve, Shut-Off	1		163	32125	Cup, Starter	1
	29774	Line, Fuel	1		164	590417	Screen, Starter Cup	1
118	30705	Line, Fuel	1		166	610694A	Magneto (The complete mag-	· ·
12.01.57 M	650665	Screw, Hex Hd. Sems	2				neto is not available as an	
	650128	Screw, Fil. Slotted Hd. Sems	1				assembly. The magneto num-	
	30622	Extension, Blower Housing	1				is shown for reference	
	29716	Screw, Phil. Pan Hd. Sems	4				purposes only. Order com-	
	32182	Primer Assy. (Incl. Nos.					ponent parts individually,	
		125, 126 & 127)	1				as shown in parts list.)	1
125	32183	Bulb, Primer	1		167	631920	Carburetor (Incl. No. 75)	1
	32184	Body, Primer	1		168	590473	Starter Assy., Rewind	1
	32312	Retainer, Primer Bulb	1		169	33239	Gasket Set (Incl. items	
	32180A	Line, Primer	1		100	00200	marked *)	1
129	32589	Key, Flywheel	1				marked /	
120								
	L	I	1	ı L		I	L	

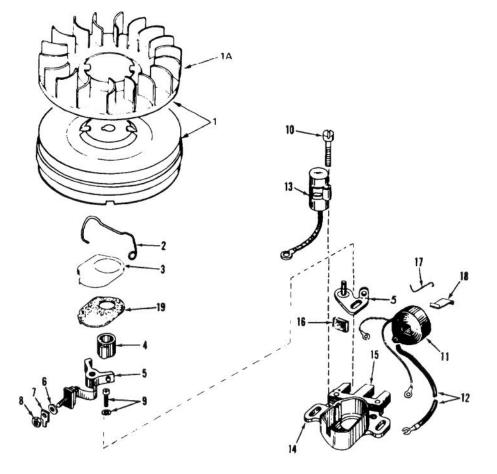




CARBURETOR NO. 631920 (7 H.P. SNOWTHROWER MODEL NO. 38050)

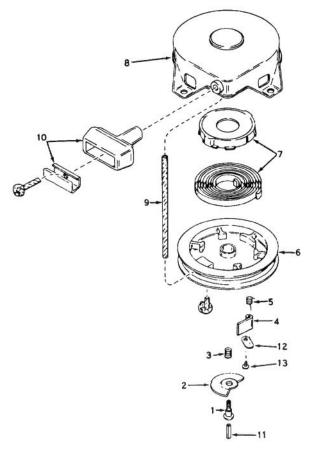
Part No.	Description	No. Used	Ref. No.	Part No.	Description	No. Used
31834	Shaft & Lever Assy., Throttle	1	14	631023	Float, Carburetor	1
630731	Spring, Throttle Return	1	15	*631024	Shaft, Float	1
631036	Shutter, Throttle	1	16	631867	Bowl, Float	1
650506	Screw	2	21	27110	Gasket, Bowl-to-Body	1
630766	Spring, Idle Regulating Screw	2	22	*31839	Adjustment Screw Assy., Main	
650417	Screw, Idle Regulating	1				1
631913		1	23	*630740		2
630739		2	24	*631078	Screw, Idle Adjustment	1
631815		1	25	*631028	Gasket, Bowl-to-Body	1
		1	26	631803	Fitting, Fuel Inlet	1
		1	30	630738		1
				630735		1
		1	32	31840		
631022	Clip, Inlet Needle	1			Marked *)	1
	31834 630731 631036 650506 630766 650417 631913 630739 631815 *630748 *631027 *631021	31834Shaft & Lever Assy., Throttle630731Spring, Throttle Return631036Shutter, Throttle650506Screw630766Spring, Idle Regulating Screw650417Screw, Idle Regulating631913Shaft & Lever Assy., Choke630739Washer, Flat631815Shutter, Choke*630748Plug, Welch*631027Plug, Welch*631021Inlet Needle, Seat & Clip Assy.(Incl. No. 13)	Part No.DescriptionUsed31834Shaft & Lever Assy., Throttle1630731Spring, Throttle Return1631036Shutter, Throttle1650506Screw2630766Spring, Idle Regulating Screw2650417Screw, Idle Regulating1631913Shaft & Lever Assy., Choke1630739Washer, Flat2630748Plug, Welch1*631027Plug, Welch1*631021Inlet Needle, Seat & Clip Assy.1	Part No. Description Used No. 31834 Shaft & Lever Assy., Throttle 1 14 630731 Spring, Throttle Return 1 15 631036 Shutter, Throttle Return 1 16 650506 Screw 2 21 630766 Spring, Idle Regulating Screw 2 22 650417 Screw, Idle Regulating 1 1 631913 Shaft & Lever Assy., Choke 1 23 630739 Washer, Flat 2 24 631815 Shutter, Choke 1 25 *630748 Plug, Welch 1 30 *631027 Plug, Welch 1 30 *631021 Inlet Needle, Seat & Clip Assy. 31 32	Part No. Description Used No. Part No. 31834 Shaft & Lever Assy., Throttle 1 14 631023 630731 Spring, Throttle Return 1 15 *631024 631036 Shutter, Throttle 1 16 631867 650506 Screw 2 21 27110 630766 Spring, Idle Regulating Screw 2 22 *31839 650417 Screw, Idle Regulating 1 - - 631913 Shaft & Lever Assy., Choke 1 23 *630740 630739 Washer, Flat 2 24 *631078 631815 Shutter, Choke 1 25 *631028 *630748 Plug, Welch 1 30 630738 *631027 Plug, Welch 1 30 630738 *631021 Inlet Needle, Seat & Clip Assy. 31 630735 (Incl. No. 13) 1 32 31840	Part No.DescriptionUsedNo.Part No.Description31834Shaft & Lever Assy., Throttle114631023Float, Carburetor630731Spring, Throttle Return115*631024Shaft, Float631036Shutter, Throttle116631867Bowl, Float650506Screw22127110Gasket, Bowl-to-Body630766Spring, Idle Regulating Screw222*31839Adjustment Screw Assy., Main650417Screw, Idle Regulating1123*630740"O" Ring, Adjustment Screw630739Washer, Flat224*631028Gasket, Bowl-to-Body630748Plug, Welch126631803Fitting, Fuel Inlet*631027Plug, Welch130630738Spring, Main Adjustment Screw*631021Inlet Needle, Seat & Clip Assy.31630735Spring, Choke Stop(Incl. No. 13)13231840Repair Kit (Incl. Items

*Not Illustrated



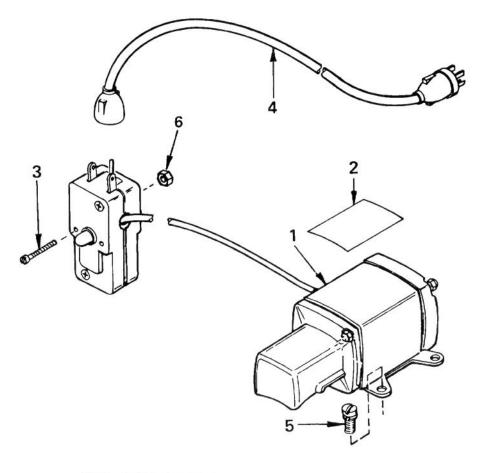
MAGNETO NO. 610694A (7 H.P. SNOWTHROWER MODEL NO. 38050)

Ref. No.	Part No.	Description	No. Used	Ref. No.	Part No.	Description	No. Used
1	30811A	Flywheel (Incl. No. 1A)	1	14	30545	Core & Plate	1
1A	610934	Fan	1	15	30561B	Stator Assy. (Incl. Nos. 2,	
2	30551	Spring, Breaker box	1			3, 5 thru 14 & 16 thru 19)	1
3	610947	Cover, Breaker box dust	1	16	30549	Felt, Cam wiper	1
4	30992	Cam, Breaker	1	17	31311	Clip, Coil locking	1
5	30547A	Contact Assy., Breaker	1	18	29629	Spring, Coil wedge	1
6	610385	Washer, Terminal	1	19	610955	Gasket, Dust cover	1
7	33356	Tab, Ground terminal	1	19	610956	Gasket, Dust cover	1
8	610408	Nut, Terminal	1			*The complete magneto is not	
9	29181	Screw & Washer, Breaker	1			available as an assembly. The	
10	610593	Screw, Condenser fastening	1			magneto number is shown for	
11	30560A	Coil Assy. (Incl. No. 12)	1			reference purposes only. Order	
12	30554	Wire, Lead	1			component parts individually,	
13	30548A	Condenser	1			as shown in parts list.	
с ^а в							



REWIND STARTER NO. 590473 (5 AND 7 H.P. SNOWTHROWER MODEL NOS. 38040 AND 38050)

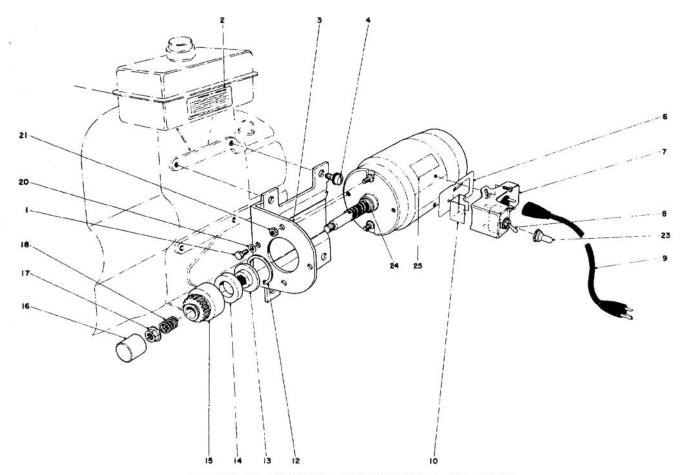
Ref. No.	Part No.	Description	No. Used	Ref. No.	Part No.	Description	No. Used
1	590409A	Screw	1	8	590415	Housing Assembly, Starter	
2	590474	Cam, Dog	1			(Incl. #1)	1
3	590411	Spring, Brake	1	9	30691	Rope, Starter	1
4	590148	Dog, Starter	1	10	590387	Handle Assembly, Starter	1
5	590475	Spring, Dog	1	11	590459	Pin, Centering	1
6	590478	Pulley	1	12	590476	Retainer, Dog	1
7	590414	Spring & Keeper Assembly	1	13	590477	Screw	1



STARTER MOTOR KIT-MODEL 23-3790 (FOR SNOWTHROWERS MODEL NO. 38040)

Ref. No.	Part No.	Description	No. Used	Ref. No.	Part No.	Description	No. Used
1†	33517A	Motor, Cranking (CSA		4†	32450A	Cord, Extension	1
0+	04404	Approved) (Incl. #2 thru 6)		51	650759	Screw, Hex washer hd.	3
2† 3†	34161 650741	Decal Screw, Hex hd. self tap	1 2	6†	650742	Nut & Lockwasher	2
							1

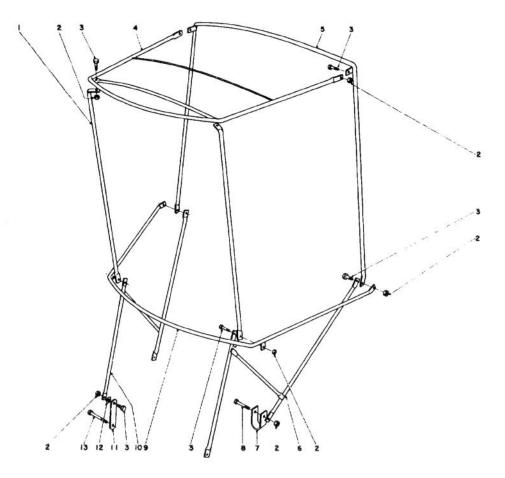
†Note: Obtain individual replacement parts from your local Tecumseh Dealer.



STARTER MOTOR KIT-MODEL 23-4410 (FOR SNOWTHROWERS MODEL NO. 38050)

Ref. No.	Part No.	Description	No. Used	Ref. No.	Part No.	Description	No. Used
1	3290-237	Machine Screw	2	15	20-7130	Pinion 16T	1
2	21-5140	Instruction Decal	1	16	20-7960	Weather Cap	1
3	23-4610	Mounting Bracket	1	17	32128-16	Flanged Locknut	1
4	32140-27	Machine Screw	4	18	20-7120	Spring	1
6	23-7680	Gasket	1	20	3254-1	Int. Tooth Lockwasher	2
7	25-9970	Switch & Plug Housing	1	21	32149-8	Keps Nut	2
8	6-1659	Switch (Incl. Ref. #23)	1	23	218-473	Switch Boot	1
9	20-7050	Cord 10 Ft.	1	24	23-9590	Spacer	1
10	20-7170	Switch Insulator	1	25	23-8630	Decal – Warning	1
12	32151-42	Retaining Ring	1		23-4410	Starter Motor Complete	1
13	20.7140	Pinion Nut	1		20-7110	Pinion Assembly (Incl. Ref.	
14	5-4724	Rubber Ring	1			Nos. 12 thru 15)	1
ŗ							
L							

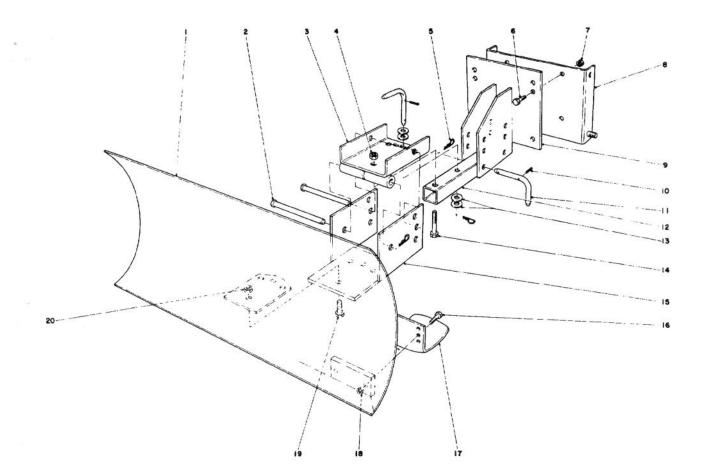
*Not Illustrated



SNOW CAB ASSEMBLY MODEL 12-8100

Ref. No.	Part No.	Description	No. Used	Ref. No.	Part No.	Description	No. Used
1	12-8040	Front Corner Post	2	8	321-11	Capscrew	2
2	32146-17	Locknut	12	9	12-8020	Horizontal Curved Bow	1
3	321-4	Capscrew	10	10	12-8060	Attaching Bracket, R.H.	1
4	12-8010	Top Frame	1	11	20-7260	Mounting Strap	2
5	12-8030	Rear Vertical Bow	1	12	3255-7	Ext. Tooth Lockwasher	2
6	12-8070	Attaching Bracket, L.H.	1	13	321-15	Capscrew	2
7	12-8050	"U" Clamp	2	*	12-8080	Vinyl Cover	1
2							

*Not Illustrated



GRADER BLADE ASSEMBLY MODEL 59051

	Part No. Description	Ref. No.	Part No.	Description	No. Used
	7-4374 Blade	12	20-5140	Blade Tongue	1
	283-38 Pin	13	3256-5	Flat Washer	4
	20-5090 Swivel Bracket	14	325-11	Capscrew	1
	32152-3 Locknut	15	20-5130	Blade Adjustment Plate	1
	3290-322 Hair Pin Cotter	16	322-6	Capscrew	4
	323-6 Capscrew	17	7.1023	Skid	2
	32152-2 Locknut	18	32152-1	Locknut	4
	22-4920 Mounting Plate Bracket (used	19	325-5	Capscrew	4
	with 726 and 832 only)	20	32152-3	Locknut	4
	20-5170 Mounting Plate	•	20-9950	Air Cleaner Kit (Tecumseh)	1
	32121-45 Roll Pin				1
	20-5100 Pivot Pin				
1					

L 🖕 *Not Illustrated