


MODEL NO. 41-200E02-1000001 & UP

PARTS CATALOG

WHEEL HORSE® 520-H Lawn Tractor



TORO WHEELHORSE PARTS MANUAL INTRODUCTION PAGE

1. How to use this parts manual:

- 1.1 This parts manual is divided into major sections arranged in the sequence as outlined on the following page. Major sections are subdivided into smaller groups of parts, each with its own illustration and illustration reference numbers.
- 1.2 Illustrated items are numerically keyed to the parts listing on the facing page. Illustrations are repeated when the parts list is too long for one page. Figure numbers are located at the bottom of each illustration and also at the beginning of each description column. Item numbers are numerically keyed to their respective illustrations.
- 1.3 A numerical index is located at the end of this manual.
- 1.4 When an (X) appears in the quantity (Qty) column use only applicable or as required to meet tolerances.

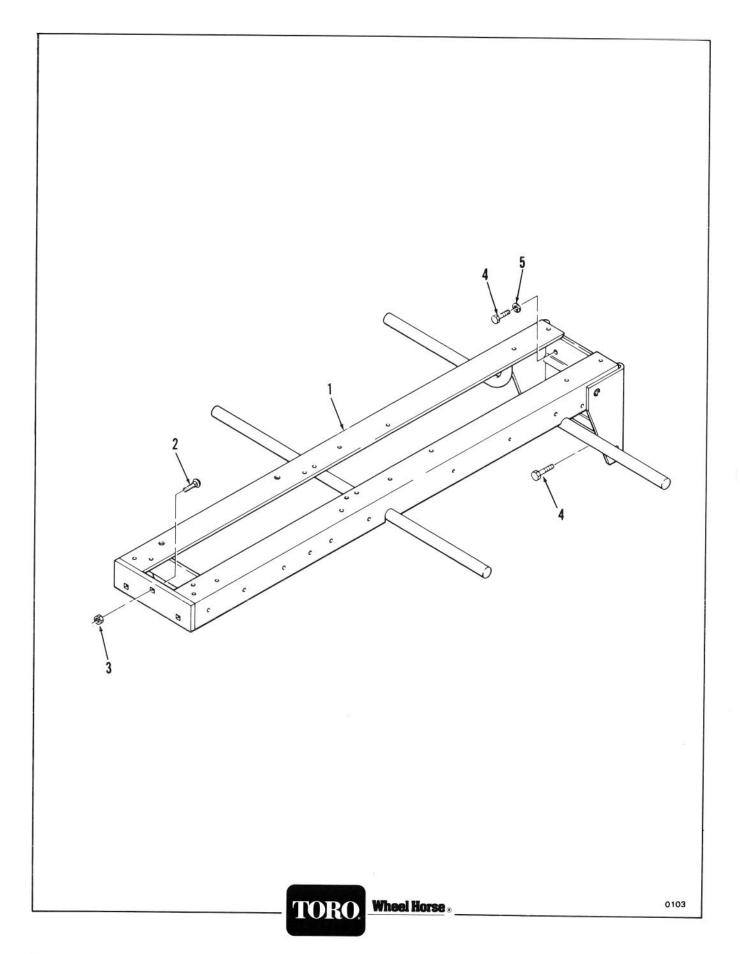
2. To locate parts:

2.1 When function use or location is known:

Refer to the List of Illustrations to locate the proper illustration.

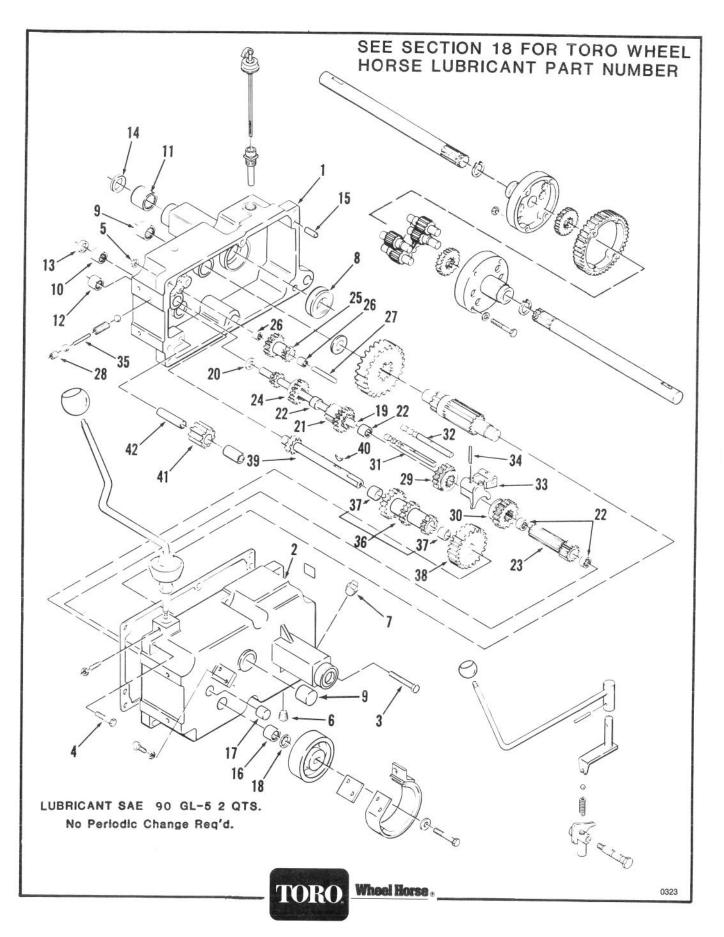
LIST OF ILLUSTRATIONS

<u> </u>	FIGURE NUMBER	PAGE
-rame	1-1	2
Transaxle	4-1	4
Hydrostatic Transmission	4-2	6
Front Axle and Steering	5-1	8
Clutch, Brake and Speed Control Linkage	6-2,3	10-12
Hitches	7-1	14
Lift Linkage-Hydrostatic	7-3	16
Sheet Metal and Covers	8-1,2,3	18-22
Engines and Exhaust	9-1	24
Toro Power Plus Engine Cylinder Block	9-2	26-28
Toro Power Plus Engine Crankshaft, Camshaft & Flywheel	9-3	30-32
Toro Power Plus Oil, Fill Tube and Bracket	9-4	33
Toro Power Plus Oil Filter & Low Oil Pressure Cut Off Switch	9-5	34
Toro Power Plus Gearcase and Ignition Controls	9-6	36-38
Toro Power Plus Oil Base		39
Toro Power Plus Air Cleaner	9-7	40
Toro Power Plus Intake Manifold	9-8	42
Toro Power Plus Carburetor Components	9-9	44
Toro Power Plus Engine Blower Housing and Governor	9-10	46
Toro Power Plus Engine Starter	9-11	48
Toro Poser Plus Engine Choke Linkage	10-1	50
Toro Power Plus Engine Throttle, Choke &Fuel Controls	10-2	52
Electrical System	11-1,2	54-58
Hydrostatic System	12-1	60
Wheels and Tires	13-1	62
Drive Belt and Pulleys	14-1	64
PTO Clutch and Control	14-2	66
Seat	15-1	68
Decal	15-2	70
Wiring Diagrams	17-1	72
Willing Diagrams		



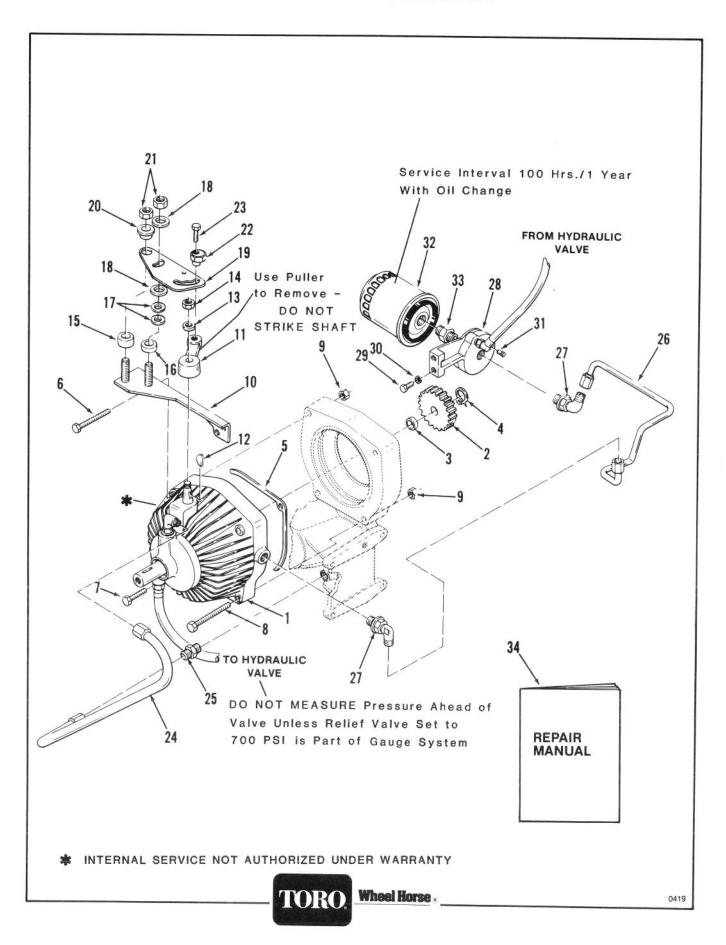
SECTION 1 - FRAME

ITEM	PART NUMBER	DESCRIPTION	QUANTITY
		Figure 1-1	
		FRAME	
1	78-1570	Frame	1
2	900064	Carriage Bolt 3/8-16 x 1 1/4	3
3	3296-39	F.S. Nut 3/8-16	3
4	323-7	Bolt 3/8-16 x 3/4	4
Ė	020083	Lockwasher 3/8	4



SECTION 4 - HYDROSTATIC TRANSMISSION

ITEM	PART NUMBER	DESCRIPTION	QUANTITY
		Figure 4-1	
		TRANSAXLE 520-H	
	115173	Transaxle Complete	1
0	113927	Case-Transaxle RH	1
2	111201	Case-Transaxle LH	
3	111199	Ball Brg 40mm I.D.	2
4	9416	Needle Bearing 1 1/8 I.D.	2
5	1532	Needle Bearing 1 I.D.	2
6 7	1538	Needle Bearing 3/4 I.D.	1
8	1518	Needle Bearing 5/8 I.D.	1
9	6449	Seal Axle	2
10	108357	Seal	
11	108363	Dowel Pin	
12	111196	Differential End Cap	2
13	105061	Differential Ring Gear 43 Tooth	
14	101623	Differential Pinion Gear 11 Tooth	8
15	107374	Special Washer-Case Hardened	4
16	911423	Bolt 3/8-16 x 3-1/2 (Grade 8)	4
17	108881	Nut 3/8-16 High-Tensile	4
18	108362	Rear Axle RH-Long (13 1/8 in./33 cm)	1
19	108361	Rear Axle LH-Short (10 1/8 in./26 cm)	1
20	101889	Differential Axle Gear 24 Tooth	2
21	105876	Special Snapring	2
22	109703	Gear Assembly	1
23	101625	Gear-Pinion 11 Tooth	1
24	101626	Gear-Pinion 44 Tooth	
25	9547	Thrust Washer	
26	109370	Shaft	
27	109752	Gear 46 Tooth	
28	109742	Gear 20 Tooth	1
29	937099	Woodruff Key 3/16 x 1 1/8	1
30	7956	Thrust Washer	
31	108312	Gasket-Case	
32	109367	Bracket-Brake	
33	908040	Bolt 3/8-16 x 2-1/2	
34	323-7	Bolt 3/8-16 x 1-1/4	
35	908149	Bolt 3/8-16 x 5-1/2	
36	908043	Bolt 3/8-16 x 3-1/4	
37	3296-39	E.S. Nut 3/8-16	3
38	106448	Filler Tube	1
39	110768	Dipstick	
40	943460	Allen Hd. Pipe Plug 1/4	
41	810243B2	Repair Manual	



SECTION 4 - HYDROSTATIC TRANSMISSION

ITEM	PART NUMBER	DESCRIPTION	QUANTITY
		Figure 4.0	
		Figure 4-2 HYDROSTATIC TRANSMISSION - 520-H	
		HTDROSTATIC TRANSMISSION - 320-11	
1	108368	Pump & Motor (Rebuilt Part #219020)	1
2	109751	Gear 20 Tooth	1
3	108366	Spacer-Drive Gear	1
4	936121	Snapring 5/8 Ext	1
5	108319	Gasket	1
6	908149	Bolt 3/8-16 x 5-1/2	2
7	908040	Bolt 3/8-16 x 2-1/2 Eslok	1
8	911429	Bolt 3/8-16 x 6-1/2	1
9	3296-39	E.S. Nut 3/8-16	3
10	108329	Control Plate	1
11	108325	Cam Follower Arm	1
12	937009	Woodruff Key 1/8 x 5/8	1
13	920011	Washer 1/2 SAE	1
14	915665	E.S. Nut 1/2	1
15	108326	Pivot Spacer (Long)	1
16	108327	Friction Spacer (Short)	1
17	100365	Washer-Spring Disc	2
18	100305	Washer-Friction	2
19	108333	Cam-Speed Control	1
20	100309	Spacer	1
21	108881	Locknut 3/8-16 Hi-Tensile	2
22	106661	Eccentric Cam	1
23	908019	Bolt 5/16-18 x 1 Eslok	
24	111217	Tube-Suction	1
25	108364	Fitting (With 973620 O-Ring)	1
26	109377	Tube Assembly	1
27	108365	Elbow (With 973370 O-Ring)	2
28	108323	Base-Oil Filter	1
29	322-3	Bolt 5/16-18 x 3/4	2
30	3253-4	Lockwasher 5/16	2
31	943460	Plug 1/4 NPT	1
32	108335	Oil Filter	1
33	5991	Fitting	
34	810243R2	Repair Manual	1

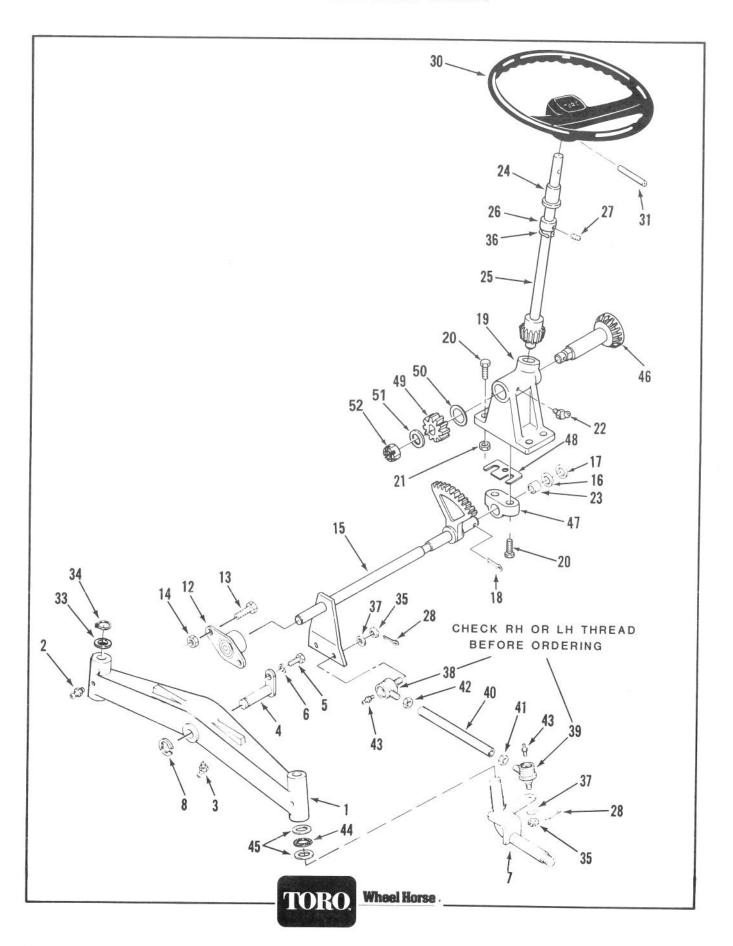
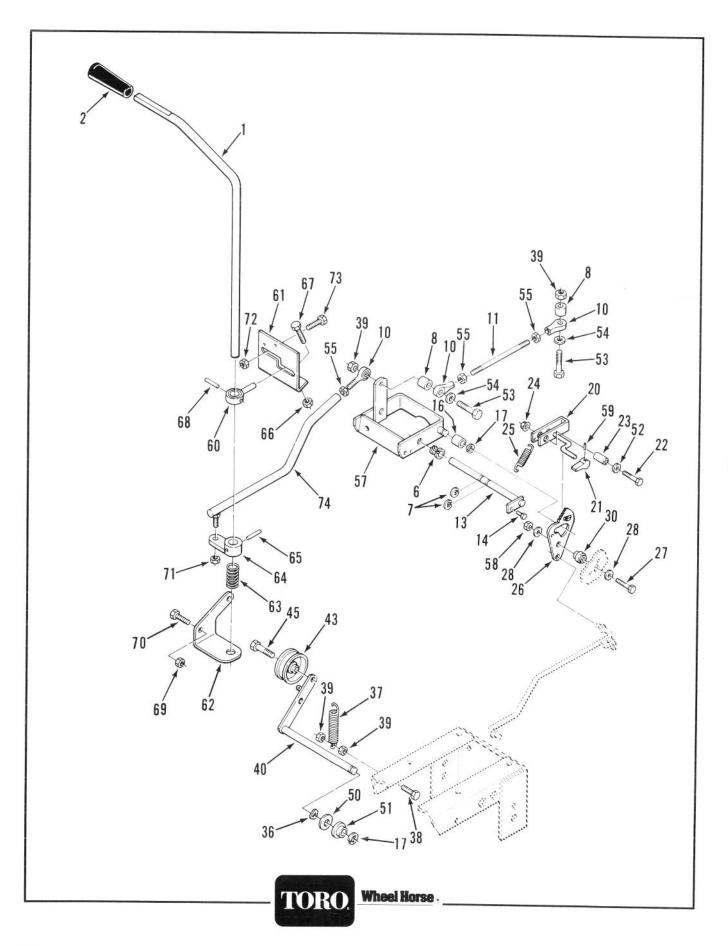


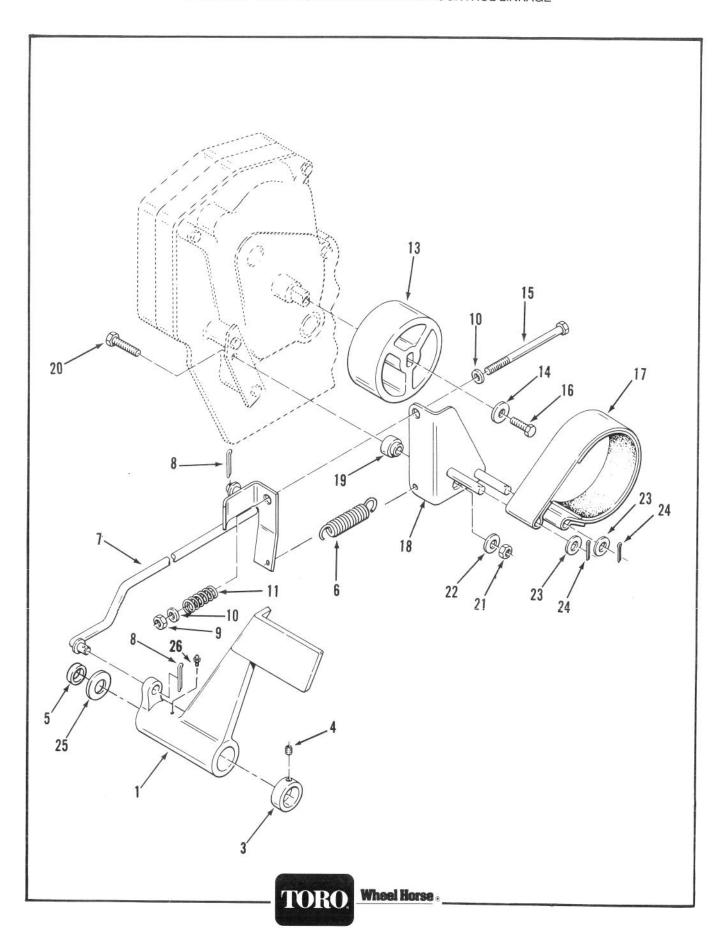
Figure 5-1 Front Axle And Steering

SECTION 5 - FRONT AXLE AND STEERING

	PART		
ITEM	NUMBER	DESCRIPTION	QUANTITY
		Figure 5-1	
		FRONT AXLE AND STEERING	
			4
1	116823	Front Axle	
2	1030	Grease Fitting Straight	
3	1481	Grease Fitting 45 Degree	
4	6216	Pin and Plate	
5	908015	Bolt 5/16-18 x 1/2	
6	3253-4	Lockwasher 5/16	
7	112764	Front Spindle RH	
	112765	Front Spindle LH	
8	5618	E-Ring	
12	6472	Flanged Bearing	
13	323-7	Bolt 3/8-16 x 1 1 1/4	ے
14	3296-39	E.S. Nut 3/8-16	ے
15	78-1490	Lower Steering Shaft	A/D
16	5210	Shim Washer 3/4 x .015	A/D
17	1278	Shim Washer 3/4 x .050	
18	3272-22	Cotter Pin 3/16 x 1-1/4	
19	78-1411	Steering Support	
20	908037	Bolt 3/8-16 x 1-3/4	
21	3296-39	Eslok Nut 3/8-16	b
22	302-16	Grease Fitting 45 Degree	
23	78-1522	Bearing-Lower Steering Shaft	
24	109189	Bearing-Upper Steering Shaft	
25	78-1420	Upper Steering Shaft	
26	111383	Collar	
27	909848	Eslok Set Screw 1/4-20 x 1/4	
28	113443	Cotter Pin 3/32 x 1	
30	117337	Steering Wheel	
31	933221	Spirol Pin 1/4 x 2	I
33	1278	Washer	
34	936131	Retaining Ring	
35	915031	Slotted Nut 7/16 x 20	
36	111646	Grip Ring	
37	920242	Spacer	۰
38	112772	Tie Rod End RH Thread	2
39	112771	Tie Rod End LH Thread	2
40	112773	Tube Nut 9/16 - 18 LH Thread	2
41	112775		
42	915088	Nut 9/16 - 18	
43	109845	Grease Fitting	
44	9865	Thrust Bearing	
45	9548	Thrust Washer	
46	78-1450	Shaft	
47	78-1522	Block	
48	78-1531	Shim 0.010	
49	78-1481	Pinion	
50	920262	Washer 1 1/8 x .015	
51	920216	Washer .765 x 1.125 x 0.060	
52	915032	Nut 1/2-20	

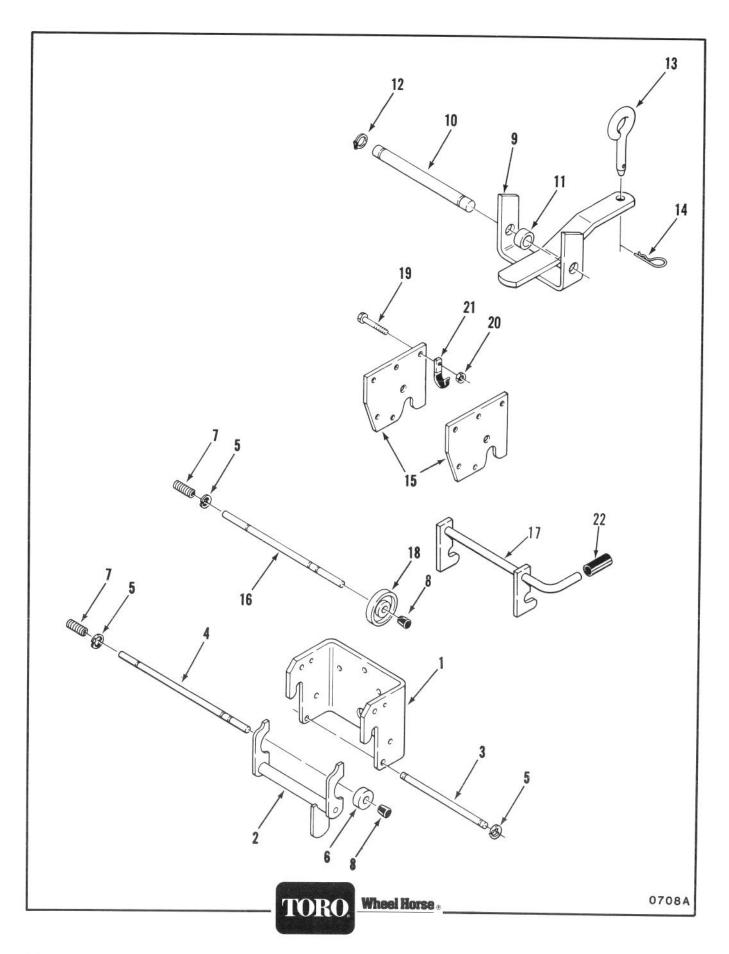


ITEM	PART NUMBER	DESCRIPTION	QUANTITY
Me-same		Figure 6-2 CLUTCH, BRAKE AND SPEED CONTROL LINKAGE -520-H	
1	117329	Motion Control Lever	
2	116635	Knob-Motion Control Linkage	1
6	5983	Bushing	2
7	5701	E-Ring	2
8	100304	Spacer	2
10	116407	Rod End	2
11	108904	Rod Control 9" long	
13	108496	Pivot Rod-Motion Control Lever	
14	926694	S.T. Bolt 5/16-18 x 5/8	
16	100656	Cam Bearing E-Ring 1/2	
17	32120-47	E-Hing 1/2	1
20	78-8500	Parking Brake Lever Knob-Parking Brake Lever	1
21	118860	Bolt 3/8-16 x 1-3/4	1
22	908037	Spacer	1
23	102025	Special Flanged Nut	1
24	102809 1230	Spring	
25	108716	Cam Plate	1
26 27	323-8	Bolt 3/8-16 x 1-1/2	1
	3256-4	Washer 3/8 SAE	2
28 30	108717	Spacer	
36	108473	Wave Washer	2
37	107938	Spring	
38	908005	Bolt 1/4-20 x 1	1
39	3296-42	Eslok Nut 1/4 x 20	4
40	78-6020	Pivot Rod	
43	112791	Idler Pulley	1
45	106193	Special Bolt 3/8-16 x 1 1/2	1
50	920011	Washer 1/2 SAE	
51	7879	Bushing	1
52	3256-24	Washer 3/8 SAE	1
53	911458	Bolt 1/4-20 x 1 1/2	
54	3256-22	Washer 1/4 SAE	
55	915083	Jam Nut 1/4-28	
57	113454	Cam Control	_
58	3296-39	E.S. Nut 3/8-16	
59	933135	Spirol Pin 3/32 x 5/8	
60	118660	Control Guide	
61	78-5711	Control Bracket	
62	78-1540	Control Bracket-Lower	
63	101853	Spring	
64	116321	Control Arm	
65	933171	Spirol Pin 5/32 x 1	
66	3296-42	E.S. Nut 1/4-20	
67	321-4	Spirol Pin 7/32 x 7/8	
68	933198	E.S. Nut 5/16-18	
69	3296-29	Bolt 5/16-18 X 3/4	
70	322-3	Nut 5/16-24	
71	3296-4	Stop Nut 5/16-18	
72	3296-29 908016	Stop Bolt 5/16-18	1
73 74	116324	Rod Assembly	
14	110324	1100 / 100011101]	



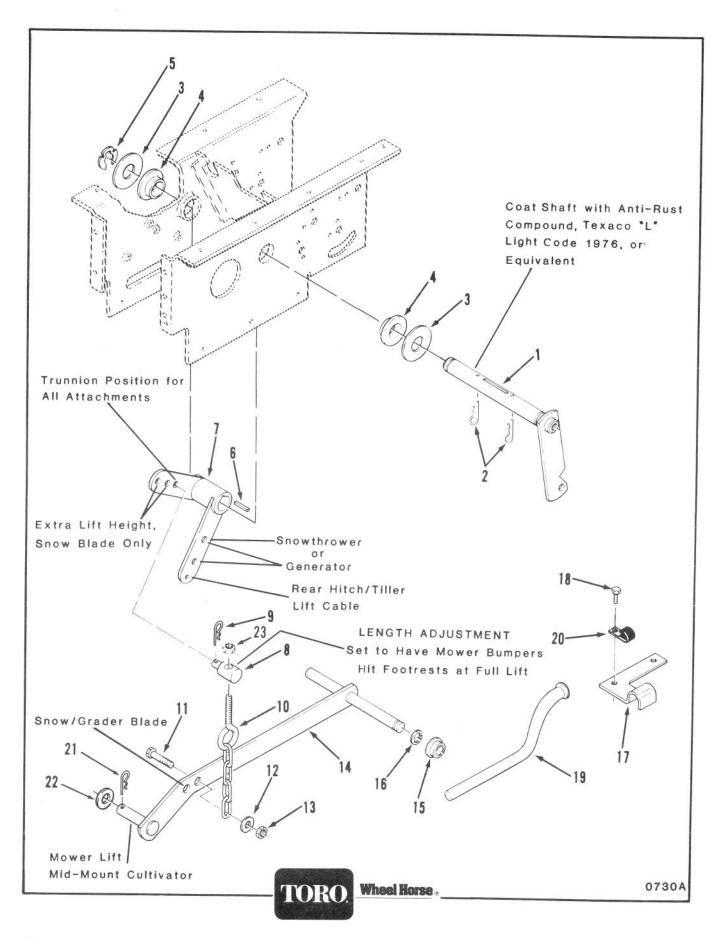
SECTION 6 - CLUTCH, BRAKE AND MOTION CONTROL LINKAGE

	PART	PERCENTION	QUANTITY
ITEM	NUMBER	DESCRIPTION	QOARTITI
		Figure 6-3	
		CLUTCH, BRAKE AND SPEED CONTROL LINKAGE - 520-H	
		OLOTOTI, BIVINE 7110 OF EED CONTINUE ENTER	
1	79-1350	Brake/Return To Neutral Pedal	1
3	1085	Collar	1
4	909848	Fslok Set Screw 1/4-20 x 1/4	1
5	101757	Spacer	1
6	103125	Spring-Brake Return	1
7	109372	Brake Bod-Front	1
8	3272-11	Cotter Pin 1/8 x 1	2
9	3296-39	F.S. Nut 3/8-16	1
10	3256-24	Washer 3/8 SAE	2
11	108680	Spring	1
13	106719	Brake Drum	
14	2844	Special Washer	1
15	323-23	Bolt 3/8-16 x 4-1/2	1
16	3235-22	Eslok Bolt 3/8-16 x 1	1
17	109371	Brake Band	
18	78-7740	Brake Pivot Arm	1
19	109356	Bushing	
20	908037	Bolt 3/8-16 x 1-3/4	1
21	3296-39	E.S. Nut 3/8-16	1
22	3256-4	Washer 3/8 U.S.	1
23	3256-24	Washer 3/8 SAE	2
24	3272-6	Cotter Pin 3/32 x 3/4	2
25	1278	Shim Washer	A/R
00	1030	Grease Fitting	



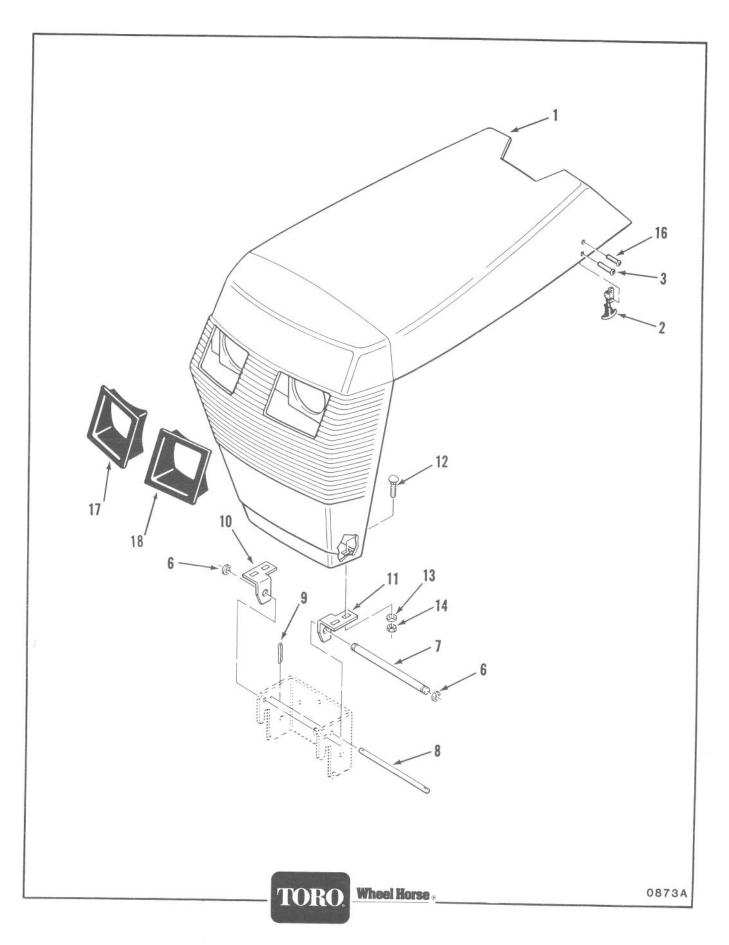
SECTION 7 - HITCHES AND LIFT LINKAGE

ITEM	PART NUMBER	DESCRIPTION	QUANTITY
11 = 101			
		Figure 7-1	
		HITCHES	
		Front Hitch Housing	1
1	101711	Front Hitch Housing	1
2	105859	Latch-Front Hitch	
3	101750	Rod	
4	101751	Rod-Front Hitch Lock	
5	105797	E-Ring	
6	101707	Lock	
7	8616	Spring	2
8	105316	Cap-Lock Rod	2
9	1644	Drawbar Hitch]
10	105269	Shaft-Drawbar Hitch	
11	979120	Spacer	2
12	5618	E-Ring	2
13	106634	Hitch Pin	1
14	933505	Hairpin Cotter	1
15	102644	Mid Hitch Plate	2
16	102672	Rod-Mid Hitch Lock	1
17	117930	Latch-Mid Hitch	
18	101017	Lock	
19	911435	Bolt 3/8-16 x 1	6
20	108881	F.S. Nut 3/8-16	6
21	8830	Clip	1
21	0030	Grip	1



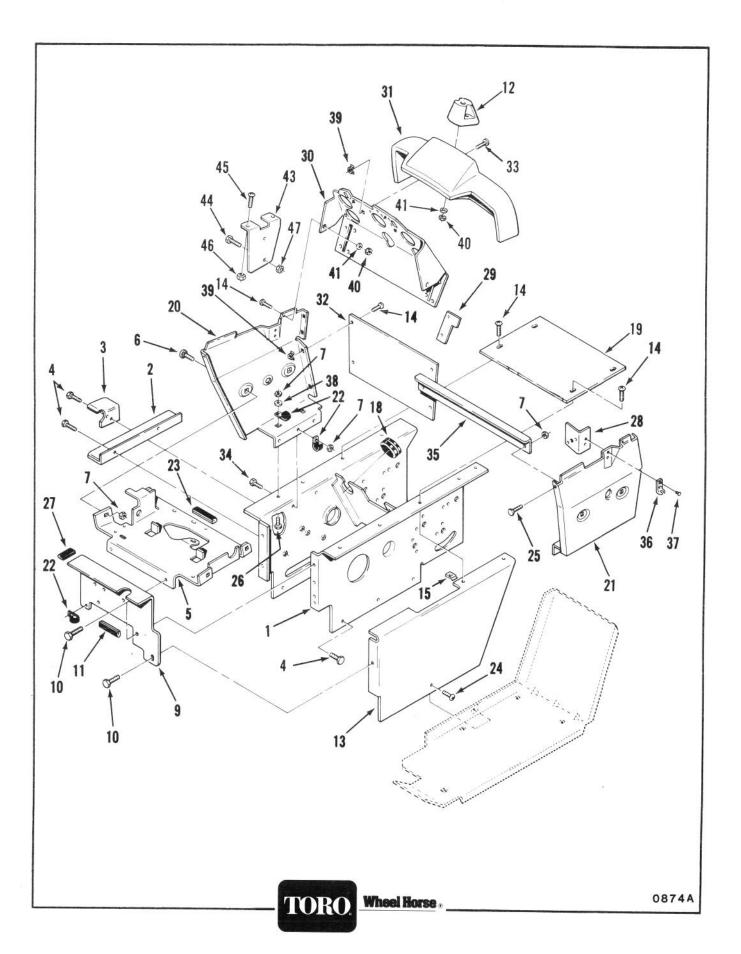
SECTION 7 - HITCHES AND LIFT LINKAGE

	PART		OLIANITITY
ITEM	NUMBER	DESCRIPTION	QUANTITY
		Figure 7.2	
		Figure 7-3 HYDROSTATIC LIFT LINKAGE	
		HTDROSTATIO EII T EINIVIGE	
1	121100	Lift Lever	1
2	933507	Hairpin Cotter	2
3	920017	Washer 1" SAE	3
1	106269	Bushing	2
5	106414	Retainer	2
6	1121	Key 1/4 sq. x 1-3/16	1
7	78-1550	Bellcrank	1
8	6739	Trunnion	1
9	933505	Hairpin Cotter	1
10	106522	Lift Chain	1
11	322-5	Bolt 5/16-18 x 1	1
12	3256-23	Washer 5/16	1
13	3296-29	E.S. Nut 5/16-18	1
14	102373	Lift Bar	1
15	6229	Bearing	
16	32120-47	E-Ring	1
17	108903	Clamp Tube	
18	3235-22	Eslok Bolt 3/8-19 x 1	2
19	108315	Tube - Rear Lift Cable	1
20	8830	Clamp	
21	933505	Hairpin Cotter	1
22	920011	Washer 1/2 SAE	1
22	3206-30	E.S. Nut 3/8-16	



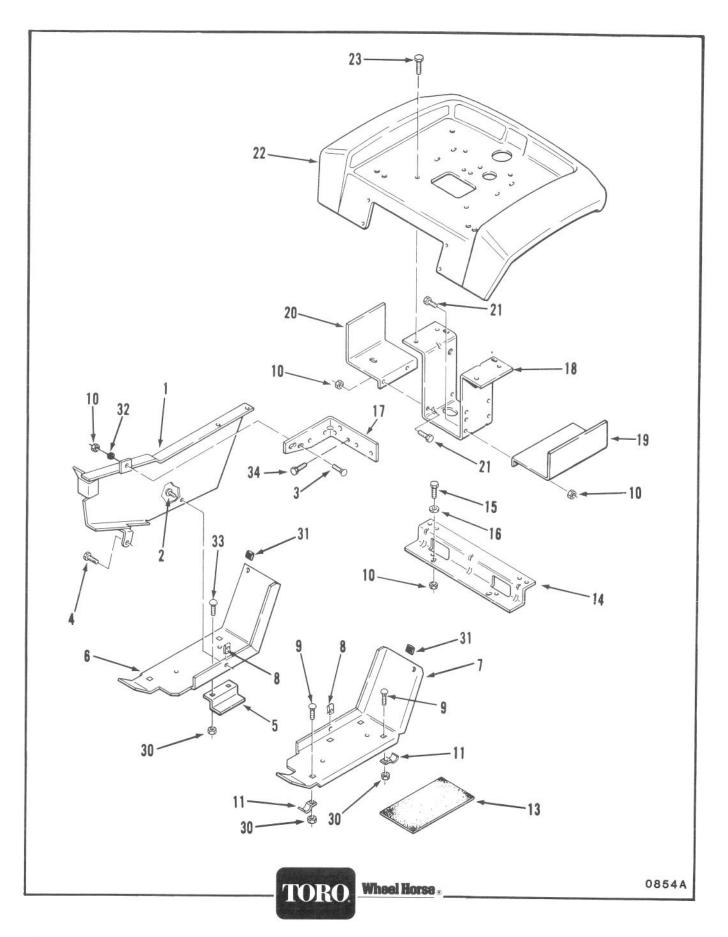
SECTION 8 - SHEET METAL AND COVERS

ITEM	PART NUMBER	DESCRIPTION	QUANTITY
		Figure 8-1 SHEET METAL AND COVERS	
		SHEET METAL AND GOVERNO	
1	113968	Hood	1
2	117341	Hood Latch	
3	117432	Pop Rivet 1/8 x .294	4
6	105797	E-Ring	2
7	116745	Pivot Rod	1
8	101850	Hood Stop Rod	1
9	932000	Cotter Pin 1/16 x 1/2	
10	116746	Bracket RH	
11	116747	Bracket LH	1
12	900015	Carriage Bolt 1/4-20 x 3/4	4
13	3256-22	Washer 1/4 SAE	
14	3217-5	Eslok Nut 1/4-20	4
16	923784	Pop Rivet 1/8 x .232	2
17	109494	Retainer - Headlight RH	1
18	109495	Retainer - Headlight LH	1
	Not Illustrated		
	5983	Bushing	2



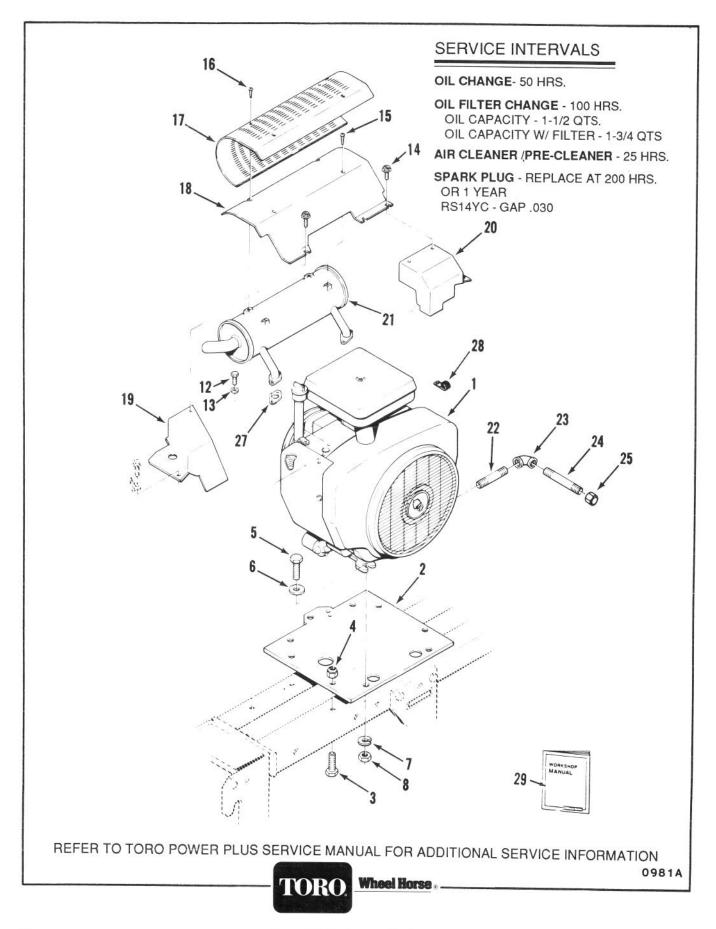
SECTION 8 - SHEET METAL AND COVERS

	PART	DESCRIPTION	QUANTITY
ITEM	NUMBER	DESCRIPTION	- CONTINUE
		Figure 8-2	
		SHEET METAL AND COVERS	
1	116327	Hoodstand	1
2	114871	Belt Support Bracket	1
3	106261	Belt Bracket	1
4	926694	ST Bolt 5/16-18 x 5/8	1
5	116309	Battery Support Bracket 520-H	1
6	900037	Carriage Bolt 5/16-18 x 3/4	4
7	3296-29	Eslok Nut 5/16-18	
9	113938	Front Plate	
10	926694	ST Bolt 5/16-18 x 5/8	6
11	106454	Edge Trim	1
12	118410	Steering Cover 520-H	1
13	116297	Side Cover LH 520-H	
14	9108372	Screw 1/4-20 x 5/8 Black	
15	107069	Speed Nut	6
18	104248	Grommet	
19	78-5711	Shift Cover Plate 520-H	
20	113962	RS Panel	
21	114432	LS Panel	1
22	8830	Clip	1
23	110142	Edge Trim	1
24	910837	Screw 1/4-20 x 5/8	1
25	908015	Bolt 5/16 - 18 x 1/2	2
26	900036	Bolt 5/16 - 18 x 5/8	4
27	102896	Edge Trim	1
28	114628	Switch Bracket	1
29	114641	Choke Stop	1
30	117267	Dash Panel 520-H	
31	121357	Console Cover Kit - 520-H (Contains #115620 5-gauge cover, #118410 Steering	1
		Cover, (4) 118780 Screw #6 Plastite, & (4) 920270 Washers)	1
32	116862	Screw 1/4-20 x 7/8	
33	910839	Bolt 5/16-18 x 5/8	
34	908016	Stiffner Panel	
35	113932	Latch Keeper (Included in 106825 Hood Latch)	
36	117343	LS Pop Rivet 1/8 x .35	2
37	923786	RS Pop Rivet 1/8 x .294	2
12.023	117433	Washer 5/16 SAE	
38	3256-23	Speed Nut	Ω
39	32115-5	E.S. Nut 1/4-20	6
40	3296-42	E.S. Nut 1/4-20 Washer 1/4	
41	3256-22	Fuse Holder Bracket	1
43	117191	Screw #10 -24 x 3/4	
44	910794	Screw #10 -24 x 5/8	
45	908002	E.S. Nut #10-24	
46	915740	E.S. Nut 1/4-20	
47	3296-42	E.S. NUL 1/4-20	



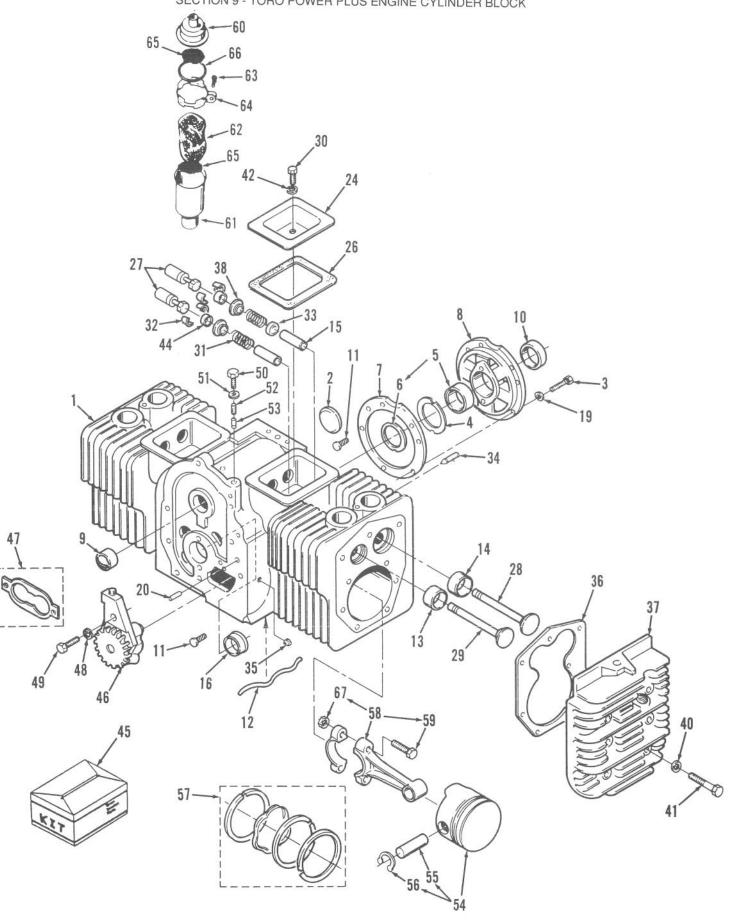
SECTION 8 - SHEET METAL AND COVERS

ITEM	PART NUMBER	DESCRIPTION	QUANTITY
TILIVI	NOMBER		
		Figure 8-3	
		SHEET METAL AND COVERS	
	027722	2 1 2 1	1
1	121120	Belt Guard	
2	910837	Screw 1/4-20 x 5/8	ے
3	116000	Carriage Bolt 5/16-18 x 3/4	
4	926694	ST Bolt 5/16-18 x 5/8]
5	106352	Lower Belt Guard	
6	106222	Foot Rest RH	
7	106223	Foot Rest LH	1
8	107069	Clip	2
9	116000	Carriage Bolt 5/16-18 x 3/4	
10	3296-29	E.S. Nut 5/16-18	
11	7456	Clamp	4
13	110636	Footrest Pad	2
14	107951	Fender Bracket-Front	1
15	908019	Bolt 5/16-18 x 1	2
16	3256-23	Washer 5/16 SAE	2
17	109554	Support Bracket-Belt Guard	1
18	108897	Fender Support Bracket	1
19	108464	Fuel Tank Support LH	1
20	106236	Fuel Tank Support RH	1
21	322-3	Bolt 5/16-18 x 3/4	4
22	110960	Fender	
23	926694	ST Bolt 5/16-18 x 5/8	4
	3296-29	Eslok Nut 5/16-18	
30		Bumper	
31	518211	Push Nut	
32	108457	Carriage Bolt 5/16-18 x 3/4	2
33	900214		2

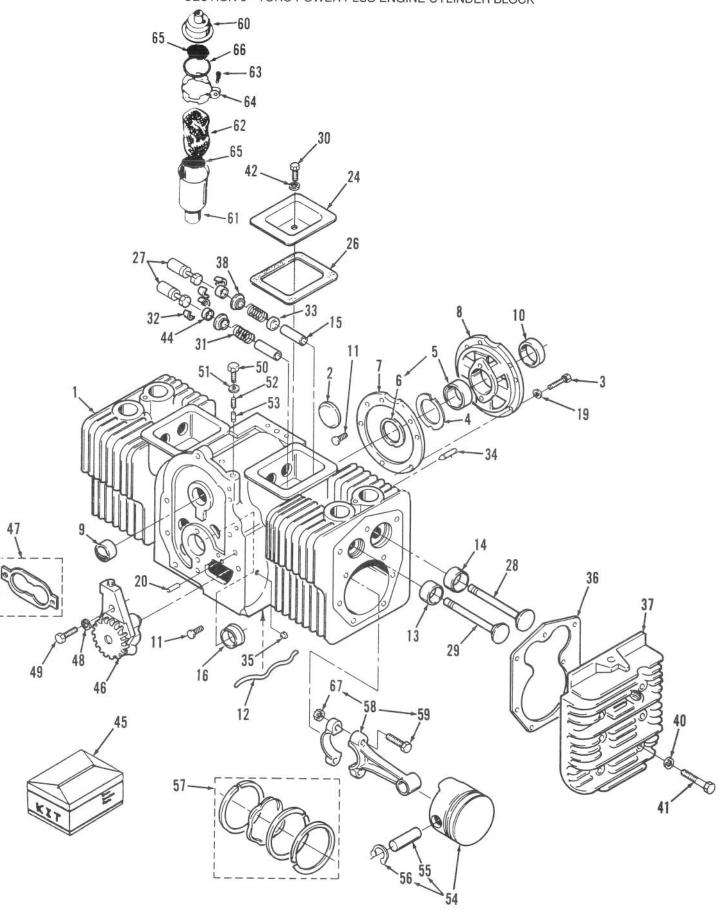


SECTION 9 - ENGINES AND EXHAUST

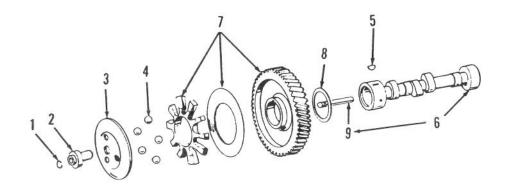
QUANTITY	DESCRIPTION	PART NUMBER	ITEM
	DEGOTIL TION	NOMBLA	ITEM
	Figure 9-1		
	ENGINES		
4	- 1 TODO D DI		
اا	Engine - TORO Power Plus - 20HP P220G-I/10955C 520-H	117261	1
	Engine Plate	116609	2
	Bolt 3/8-16 x 1 1/4	323-7	3
4	E.S. Nut 3/8-16	3296-39	4
4	Bolt 3/8-16 x 1 1/4	323-8	5
	Washer 3/8 SAE	3256-24	6
4	Lockwasher 3/8	920083	7
4	Eslok Nut 3/8-16	915113	8
	Bolt 5/16-18 x 3/4	322-3	12
	Lockwasher 5/16	3253-4	13
3	Bolt 1/4 - 20 x 1/2	908001	14
4	Screw #10 - 24 x 3/8	910331	15
	Stainless Screw #10-24 x 3/8	114888	16
	Stainless Muffler Cover	115783	17
1	Air Deflector	114217	18
	LH Exhaust Cover	114215	19
	RH Exhaust Cover	114216	20
	Muffler 520-H	116471	21
1	Pipe 3/8 x 3	114636	22
1	Elbow 90°	114764	23
1	Pipe 3/8 x 4	114763	24
1	Cap	5224	25
2	Exhaust Gasket	114214	27
1	Clip	8830	28
1	TORO Power Plus Service And Repair Manual	810697R1	29



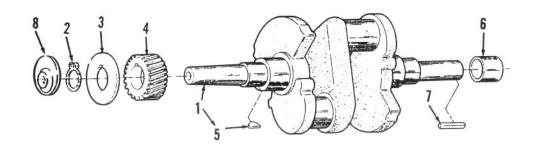
ITEM	PART NUMBER	DESCRIPTION	QUANTITY
		Figure 9-2 ENGINE CYLINDER BLOCK	
1	79-6290	Block, Cylinder (See Short Block Catalog #932-0109)	1
2	NN10536	Plug, Welch - Camshaft Opening (1-5/8") - Non-Plated	1
3	82-1450	Screw, Cap - Flanged Head (3/8-16 x 1-1/8")	5
4	57-8170	Shim, Crankshaft End Play (.005")	AR
5		Bearing, Crankshaft - Rear (Includes Thrust Washer)	
	NN-10001	Standard	1
	59-6020	.002" Undersize	
	57-8060	.010" Undersize	1
	59-0030	.020" Undersize]
	59-0040	.030" Undersize	1
6	NN10476	Washer, Thrust	
7	57-8010	Gasket, Bearing Plate	
8	57-8040	Plate, Bearing - Rear	۱
9	NN-10001	Bearing, Camshaft	ے
10	57-9590	Seal, Oil - Crankshaft Rear	
11	59-0730	Pin, Drive - Bearing Stop Tube, Oil - Cylinder Block	
12	NN10139		
13	70.0400	Insert, Valve Seat - Exhaust Standard	2
	79-6180	.002" Oversize	2
	79-6190	.002 Oversize	2
	79-6200	.010" Oversize	2
	79-6210 79-6220	.025" Oversize	2
4.4	79-6220	Insert, Valve Seat - Intake	
14	79-6230	Standard	2
	79-6230	.002" Oversize	2
	79-6250	.005" Oversize	2
	79-6260	.010" Oversize	2
	79-6270	.025" Oversize	2
15	NN10084	Guide, Valve - Exhaust	2
10	NN10479	Guide, Valve - Intake	2
16		Bearing, Crankshaft - Front (Flanged)	
1000	57-8020	Standard	
	57-9360	.002" Undersize	
	57-8030	.010" Undersize	
	57-0010	.020" Undersize	1
	57-0040	.030" Undersize	1
19	82-1640	Washer	5
	82-1310	Washer, Lock (3/8")	
20	59-0750	Pin, Alignment - Gear Cover	
24	NN10821	Cover, Valve - RH - Zinc-Plated	2
26	57-8280	Gasket, Valve Cover	2
27		Tappet, Valve	82
	57-8450	Standard	٠
	59-0260	.002" Oversize	
	59-0270	.005" Oversize	
28	NN10075	Valve, Intake	
29	NN10076	Valve, Exhaust	
30	NN10370	Screw, Cap - Hex Head (1/4-20 x 1-3/4")	



	PART	DESCRIPTION	QUANTITY
ITEM	NUMBER	DESCRIPTION	GOZIATIT
		Figure 9-2	
		ENGINE CYLINDER BLOCK (CONT'D)	
31	NN10077	Spring, Valve	4
32	NN10082	Lock, Valve Spring	8
33	79-6430	Seal, Valve - Intake	
34	NN10385	Screw, Socket - Set (3/8-16 x 5/8")	2
35	NN10307	Plug, Pipe	1
36	NN10070	Gasket, Cylinder Head	2
37	79-6280	Head, Cylinder	2
	NN10080	Right Side	
	NN10090	Left Side	1
38	NN10078	Washer, Valve Spring-Retg	4
40	57-9770	Washer, Flat (5/16" Screw)	10
41	NN10381	Screw, Cap - Hex Head (Special) 2.0" Long	
42	NN10359	Washer, Flat - Copper (1/4" Screw)	
44	71-5830	Cap, Valve	
45	001000	Kit, Gasket Engine, Complete	1
	201280	Valve Grind/Carbon Removal	1
***	57-9370	Pump, Oil	1
46	57-8480 57-8460	Gasket Kit, Oil Pump	
47	82-1340	Washer, Flat (M6)	2
48	82-1370	Screw, Cap - Hex Head (1/4-20x1")	2
49 50	59-0910	Screw, Cap - Hex Head (3/8-24x7/8")	1
51	NN10361	Washer, Flat - Copper (3/8" Screw)	1
52	57-8500	Spring, Bypass Valve	1
53	57-8470	Plunger, Bypass Valve	1
54	37 0470	Piston (Includes Pin and Retaining Rings)	
04	57-8350	Standard	2
	59-0190	.005" Oversize	2
	57-8360	.010" Oversize	2
	57-8370	.020" Oversize	2
	59-0200	.030" Oversize	2
55	NN10100	Pin, Piston	2
56	57-9720	Ring, Retaining	4
57		Kit, Ring - Piston	
	NN10101	Standard	
	NN10102	.005" Oversize	2
	NN10103	.010" Oversize	
	NN10104	.020" Oversize	
	NN10105	.030" Oversize	
58	100	Rod, Connecting (Includes Bolt and Nut) Standard	
	57-8420	.010" Undersize	
	57-8430	.020" Undersize	
	57-8440 59-0250	.030" Undersize	
50	59-0250 57-8410	Bolt, Connecting Rod (Special)	
59	82-0550	Cap and Valve, Breather	
60	82-0540	Tube, Breather	
61 62	57-8580	Baffle, Breather Tube	
63	82-1480	Screw, Tapping - Round Head (#8 x 3/4")	
64	82-0530	Clamp, Loop - Breather Tube Cap	
65	82-0560	Screen, Breather Tube	
66	82-0570	Seal, O-Ring - Breather Cap	
67	NN10428	Nut, Hex - Crown Lock	
3.	59-0770	Plug, Breather Hole (Not Shown)	
	59-0780	Stud, Belt Guard Mounting (Not Shown)	

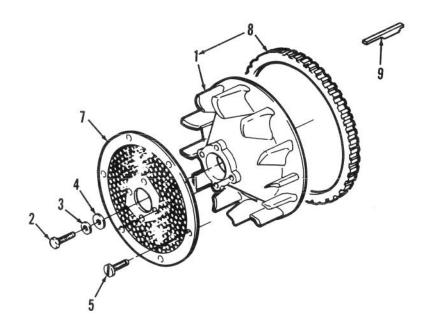


ITEM	PART NUMBER	DESCRIPTION QUANTITY
		Figure 9-3
		TORO POWER PLUS CAMSHAFT
1	57-9090	Ring, Retaining1
2	57-9130	Hub, Governor Cup
3	59-0450	Hub, Governor Cup
4	NN10328	Ball, Governor
5	57-9660	Key, Woodruff - Camshaft Gear
6	NN10033	Key, Woodruff - Camshaft Gear
7	57-8210	Gear, Camshaft (Includes Gear, Spacer And Plate)
8	NN10030	Gear, Camshaft (Includes Gear, Spacer And Plate)
9	59-0400	Pin, Center1

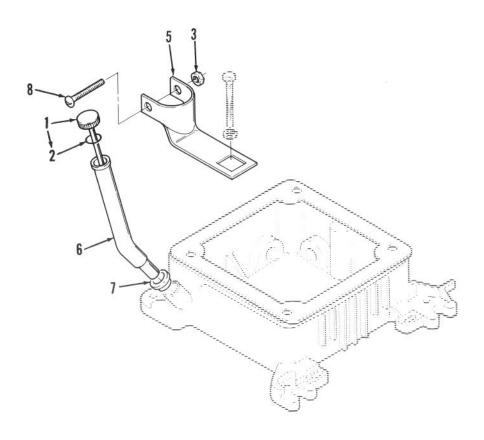


ITEM	PART NUMBER	DESCRIPTION QUANTITY
1		TORO POWER PLUS CRANKSHAFT
1	NN10773	Crankshaft1
2	57-9710	Ring, Retaining1
3	NN10439	Washer, Gear Retaining - Special1
4	NN10438	Gear, Crankshaft1
5	NN10330	Key, Crankshaft Gear1
7	NN10331	Key1

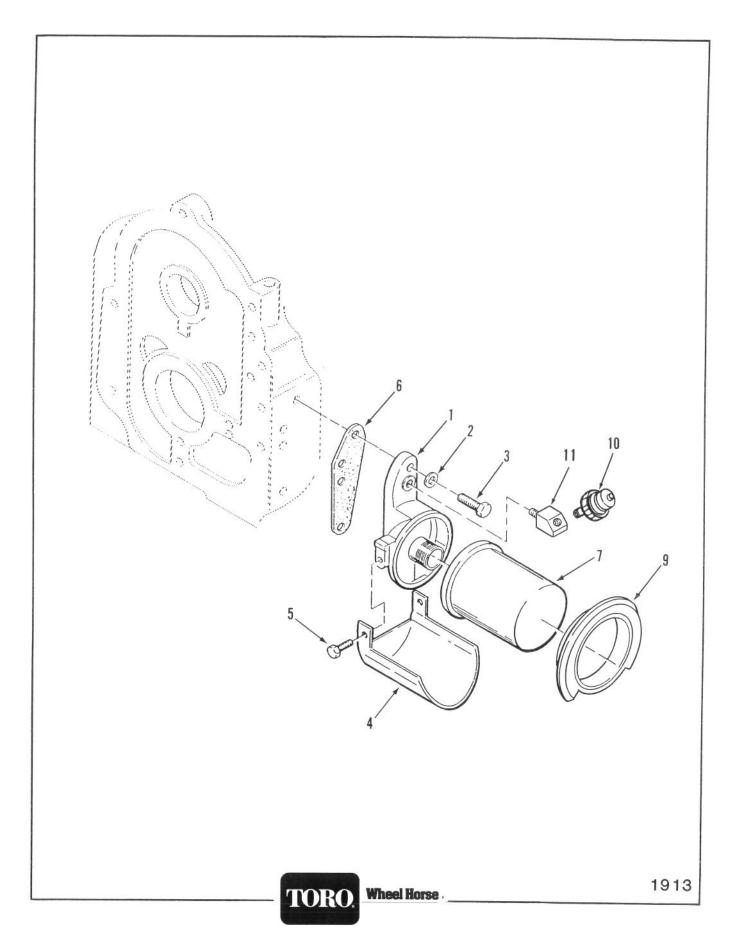
SECTION 9 - TORO POWER PLUS BLOWER WHEEL & WITH SCREEN



ITEM	PART NUMBER	DESCRIPTION QUANTITY
		TORO POWER PLUS BLOWER WHEEL WITH SCREEN
1	NN10171	Flywheel (Includes Ring Gear)
2	NN10021	Screw, Cap - Hex Head (Special)
3	82-1320	Washer, Flat (7/16" Screw)
4	59-0810	Washer, Flat (7/16" Screw)
5	NN10409	Screw, Lock Head - Flange (#10-24 x 3/8")
7	79-6440	Screen, Air Inlet
8	NN10024	Gear, Ring
9	NN10332	Key, Flywheel



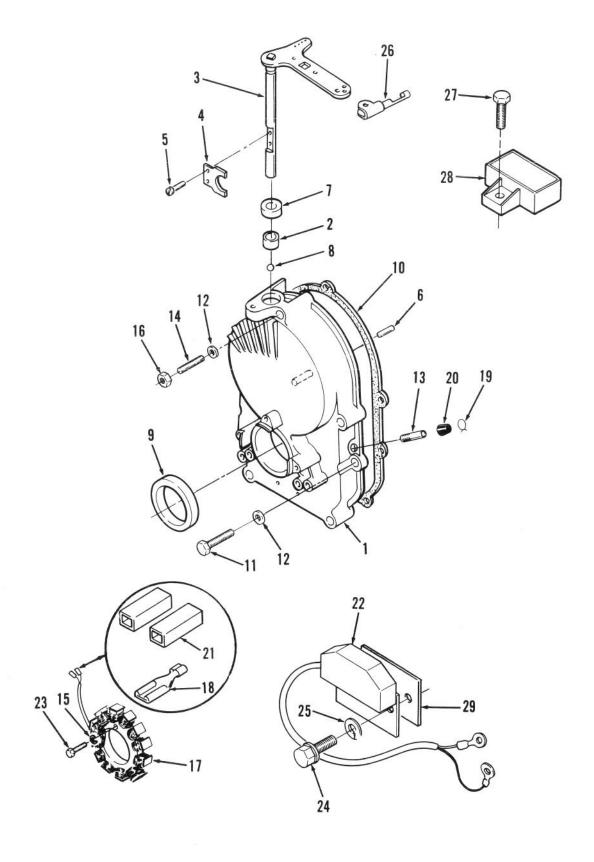
ITEM	PART NUMBER	DESCRIPTION QUANTITY
		Figure 9-4
		TORO POWER PLUS OIL FILL TUBE AND BRACKET
1	NN10159	Cap and Indicator, Oil Fill (Includes O-Ring)
		1.75 Quart Capacity Dipstick Specifies Pints - 16.27" Long1
	79-6450	1.75 Quart Capacity Dipstick Specifies Quarts - 18.3" Long1
2	57-9610	O-Ring, Oil Fill Cap1
3	82-1700	Nut, Speed (Type U)1
5	79-6460	Bracket, Fill Tube - Zinc Plated1
6	NN10448	Tube, Oil Fill - 15.75" Long - Painted1
7	NN10690	Seal, Oil Fill Tube1
8	82-1560	Screw, Pan Head (#10 x 1-1/4")1



SECTION 9 - TORO POWER PLUS OIL FILTER

ITEM	PART NUMBER	DESCRIPTION	QUANTITY
		Figure 9-5	
		TORO POWER PLUS OIL FILTER & LOW OIL PRESSURE CUT-OFF SWITCH	I.
1	82-0500	Adapter, Oil Filter	1
2	57-9760	Adapter, Oil Filter	2
3	82-1390	Scrow Can - Hey Head (5/16-18 x 1")	2
4	NN10894	Drain, Oil Filter	1
5	82-1510	Screw, Cap - Hex Head W/ET (#10-32 x 3/8")	2
6	79-6470	Gasket, Oil Filter Adapter	1
7	NN10147	Oil Filter	1
10		Switch, Low Oil Pressure	1
10	NN10824	2 Terminal - Normally Open - 2" Long	1
11	59-0640	Elbow, Street - 45°	1
15*	82-0680	Gasket Oil Filter	1

^{*} Not Illustrated

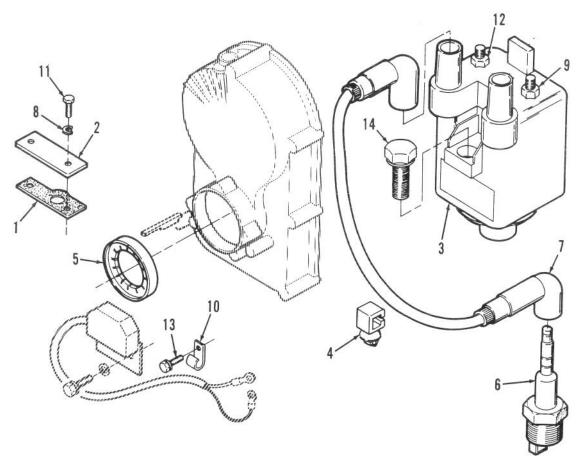


SECTION 9 - TORO POWER PLUS GEARCASE AND IGNITION CONTROLS

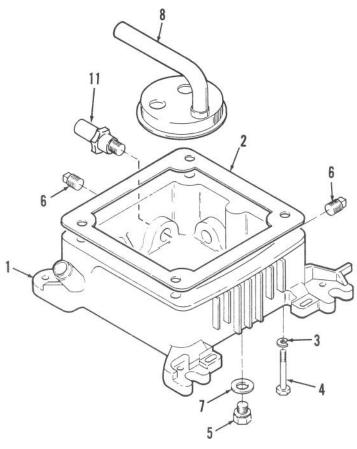
ITEM	PART NUMBER	DESCRIPTION	QUANTITY
TILIVI	NOWIDEN	BEOOTH THOM	
		Figure 9-6	
		TORO POWER PLUS GEARCASE, IGNITION CONTROL,	
		ALTERNATOR AND REGULATOR	
1	NN10825	Gearcase (Kit) (Includes Parts Marked*)	1
2	NN10329	*Bearing, Governor Shaft	
3	NN10826	*Shaft and Arm, Governor	1
4	59-0420	*Yoke, Governor Shaft	1
5	NN10388	*Screw, Machine - Pan Head (8-32 x 3/8")	2
6	59-0740	*Pin, Dowel - Governor Cup Stop	1
7	57-9570	*Seal, Oil - Governor Shaft	1
8	NN10327	*Ball, Bearing - Governor Shaft	
9	57-9580	*Seal, Oil - Crankshaft	1
10	NN10895	Gasket, Gearcase Mounting	1
11	82-1410	Screw, Cap - Hex Head (5/16-18 x 1-3/4")	4
12	57-9750	Washer, Flat - Copper (5/16" Screw)	5
13	NN10210	*Tube, Vacuum Port (1.5" Long)	
14	79-6480	Stud, Gear Cover	1
15	82-1610	Washer, Lock (#10)	3
16	59-1130	Nut, Hex (5/16-18)	1
17	NN10518	Stator (Includes Terminals)	
18	NN10290	Terminal, Stator Leads	2
19	57-9550	*Clamp, Vacuum Port Cap	
20	59-0370	*Cap, Vacuum Port	1
21	82-1000	Body, Terminal Connector Kit (Includes Terminals)	2
22	NN10444	Control, Ignition	1
23	82-1500	Screw, Machine - Hex Head Self-Lock (#10-32x1")	3
24	NN10394	Screw, Hex Washer Head (10-32x3/8")	2
25	82-1660	Washer, Lock - IT (#10)	2
26	57-9730	Clip, Retaining - Control Rod To Governor Shaft	1
27	59-1080	Screw, Cap - Hex Washer Head (1/4-20x5/16")	
28	NN10261	Regulator, Voltage - 20 Amp	1
20	NIN10516	Insulator Ignition - Module	

^{* -} Parts Included in Gearcase.

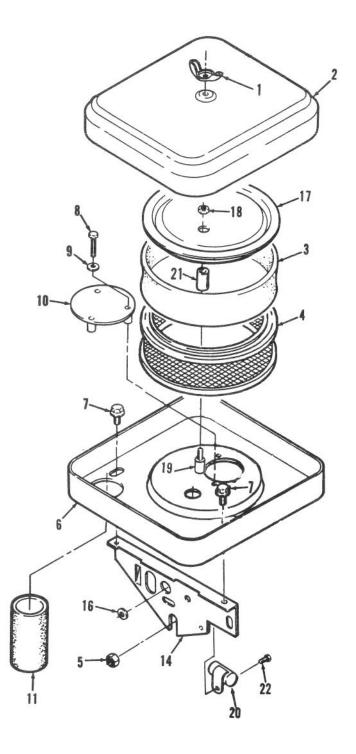
SECTION 9 - TORO POWER PLUS GEARCASE AND IGNITION CONTROLS



ITEM	PART NUMBER	DESCRIPTION	OHANITITY
I I ⊏IVI	NOMBER	DESCRIPTION	QUANTITY
		TORO POWER PLUS IGNITION - ELECTRONIC	
1	79-6490	Gasket, Plate	1
2	71-5990	Plate, Ignition Plunger Cover - Zinc Plated	1
3	71-6000	Coil. Battery Ignition (Includes Nuts)	1
4	NN10522	Clip, Wire (Attach To #1 Spark Plug Wire)	1
5	71-6010	Rotor, Ignition	1
6	NN10517	Plug, Spark	
7	59-9350	Cable, Spark Plug	2
8	82-1340	Clip, Wire (Attach To #1 Spark Plug Wire) Rotor, Ignition Plug, Spark Cable, Spark Plug Washer, Flat (M6)	2
9	NN10248	Nut, Hex Flange (M4 Positive Terminal)	1
10	71-6220	Clip, Wire	2
11	NN10368	Screw, Cap Hex Head (1/4-20 x 5/8")	2
12	NN10249	Nut, Hex Flange (M5 Negative Terminal)	1
13	NN10396	Screw, Hex Washer Head (1/4-20 x 1")	1
14	NN10408	Screw, Hex Washer Head (1/4-20 x 1")	2

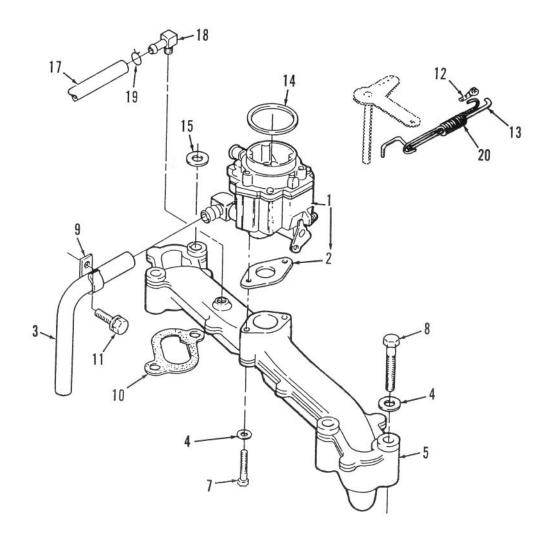


	PART	3	
ITEM	NUMBER	DESCRIPTION	QUANTITY
		TORO POWER PLUS OIL BASE	
1	NN10018	Base, Oil (Includes All Plugs and Plug Gasket)	1
2	57-8090	Gasket, Oil Base	1
3	82-1310	Washer, Flat (3/8" Screw)	4
4	NN10379	Screw, Cap - Hex Head (3/8-16 x 3-3/4")	4
5	NN10015	Diva Hay Hand Charial	1
6	82-1130	Plug, Square Head (3/8")	2
7	57-8070	Gasket, Hex Head Plug	1
8	NN10138	Cup, Intake - Oil Pump	



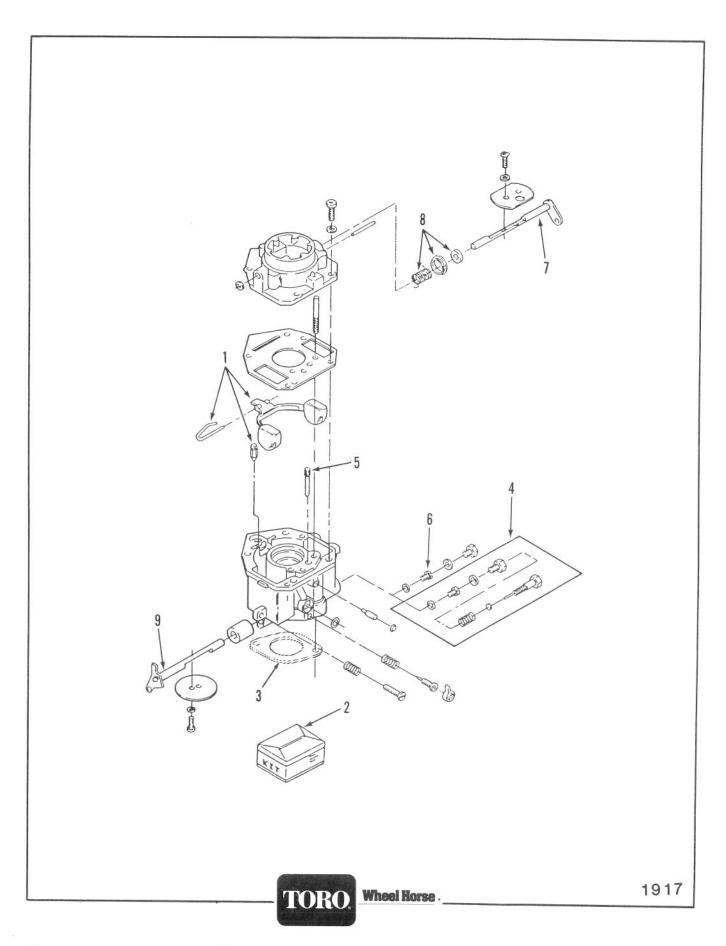
SECTION 9 - TORO POWER PLUS AIR CLEANER

	PART		OLIANITITY
ITEM	NUMBER	DESCRIPTION	QUANTITY
		Figure 9-7	
		TORO POWER PLUS AIR CLEANER	
1	82-1670	Nut, Wing (1/4-20)	1
2	79-6320	Cover, Air Cleaner - Painted	
3	NN10176	Wrapper, Air Cleaner Element	
4	NN10774	Element, Air Cleaner	1
5	82-1640	Nut, Hex Washer Head Flanged (5/16-18)	1
6	79-6500	Housing, Air Cleaner	1
7	82-1550	Screw, Tapping - Hex Washer Head (1/4-20 x 3/8")	2
8	NN10398	Screw, Hex Head - Machine (#10-32 x 1-1/2")	2
9	NN10365	Washer, Flat (#10 Screw)	3
10	NN10193	Plate, Air Deflector	1
11	82-0700	Tube, Air Intake - 3.5" Long	1
14	79-6340	Support, Air Cleaner	1
16	71-6140	Grommet, Rubber (3/4" Hole)	1
17	82-0650	Cover, Element	1
18	82-1680	Nut, Hex (1/4-20)	1
19	82-0989	Spacer, Air Cleaner Stud	1
20	59-1180	Capacitor (Placed Horizontal)	
21	79-6510	Spacer, Air Cleaner Stud - 1" Long	1
22	NN10390	Screw, Hex Washer Head - Thread Form (10-32 x 5/8")	1



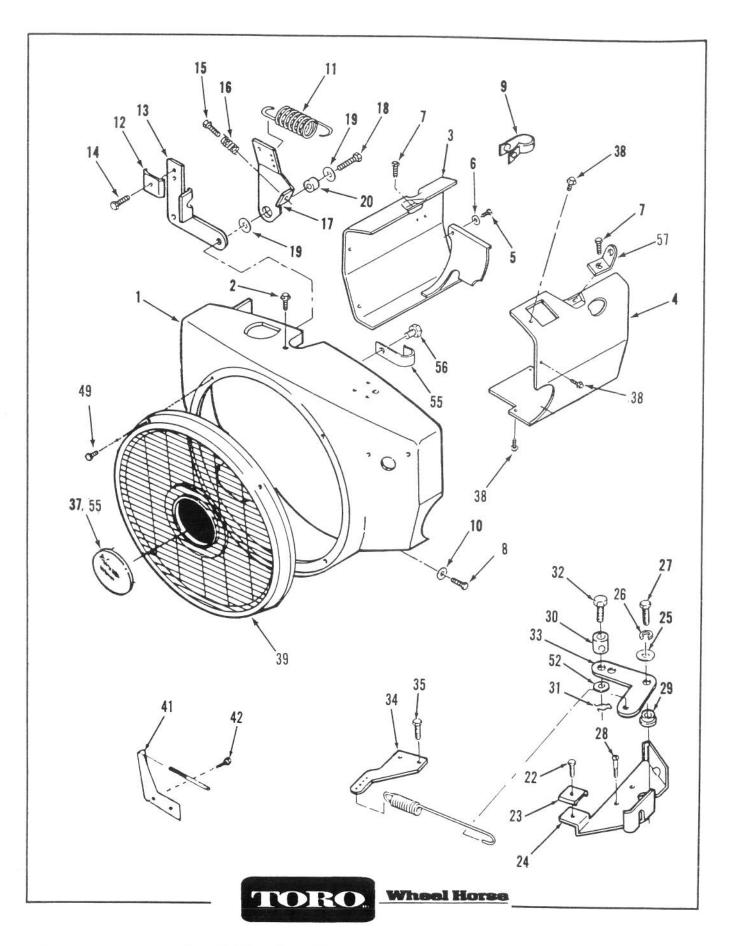
SECTION 9 - TORO POWER PLUS INTAKE MANIFOLD

QUANTITY	DESCRIPTION	PART	
Q0/1141111	DESCRIPTION	NUMBER	ITEM
	Figure 9-8		
	TORO POWER PLUS INTAKE MANIFOLD		
	Carburetor, Complete (Includes Mounting Gasket, Elbow and O-Ring)	NN10855	1
1	(See Separate Page for Components)		
1	Gasket, Carburetor To Manifold	57-9200	2
	Washer, Flat (M8)	82-1350	4
1	Manifold, Intake	NN10242	5
2	Washer, Flat (M8)	82-1350	6
2	Screw, Cap - Hex Head (5/16-18 x 1-3/4")	82-1410	7
4	Screw, Cap - Hex Head (5/16-18 x 2")	NN10375	8
	Clip, Wire - Fuel Line	NN10348	9
	Gasket, Manifold To Block	71-5980	10
	Screw, Hex Washer Head (1/4-14 x 1/2")	82-1540	11
	Clip, Retaining - Control Rod To Carburetor	NN10342	12
	Rod, Governor Control	NN10897	13
	O-Ring	57-9620	14
	Washer, Flat (5/16" Screw)	NN10362	15
	Hose, Fuel		16
	17" Long	NN10856	
	15" Long	NN10857	
	Hose, Breather - 3.25" Long	82-1120	17
	Fitting, Barbed	82-1070	18
	Clamp, Hose - 1/2" Dia	82-1080	19
	Clamp, Hose44" Dia	82-1090	
	Spring, Governor Rod	NN10877	20

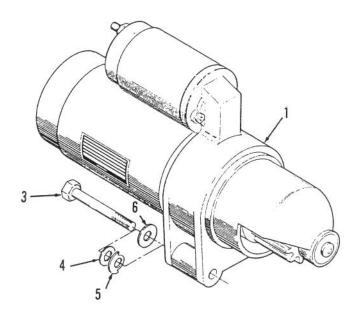


SECTION 9 - TORO POWER PLUS CARBURETOR COMPONENTS

ITEM	PART NUMBER	DESCRIPTION	QUANTITY
		Figure 9-9	
		TORO POWER PLUS CARBURETOR COMPONENTS - GASOLINE	
	NN10855	Carburetor, Complete (Includes Mounting Gasket)	1
1	NN10209	Kit, Float (Includes Float, Pin and Valve)	1
2	82-0780	Kit, Repair (Includes Screw and Plug Package, Gasket Package, Float Valve,	
2	02 0700	Idle Adjust Needle and Spring, Mounting Gaskets, Idle Limit Cap)	1
3	57-9200	Gasket, Carburetor Mounting	2
4	NN10858	Jet. Power - Fixed - Optional (High Altitude Application)	1
5	NN10853	Jet. Idle	1
6	57-9050	Jet, Power	1
7	NN10207	Kit, Shaft-Choke (Includes Choke Valve, Valve Set Screw and Air Filter)	1
8	NN10208	Kit, Lever-Choke (Includes Choke Lever Ring, Choke Spring and Choke Collar)	1
9	NN10811	Kit, Shaft-Throttle (Includes Valve Set Screw, Air Filter and Throttle Valve)	
11	82-0800	Solenoid, Fuel Cut-off	

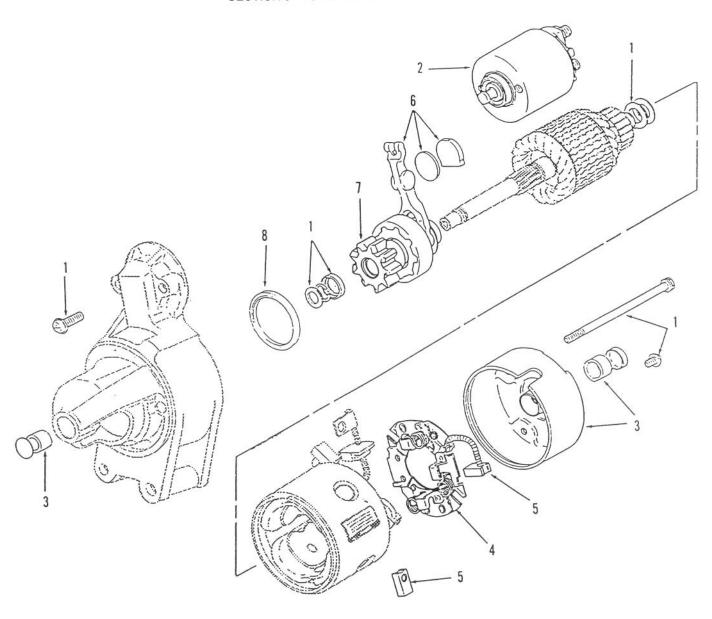


PART DESCRIPTION QUANTITY NUMBER ITEM Figure 9-10 TORO POWER PLUS BLOWER HOUSING AND GOVERNOR Housing, Blower1 NN10769 2 59-0970 Housing, Cylinder Air - LH.....1 3 NN10170 79-6550 4 5 59-0980 6 59-0830 7 82-1600 Screw, Tapping - Hex Washer Head (1/4-20 x 5/8")4 8 59-0980 Clamp, Wire - Alternator Leads (5/16" Diameter)......1 9 NN10289 Washer, Flat (1/4" Screw)4 59-0820 10 57-9100 11 Clamp, Cable......1 12 57-9190 13 79-6960 Screw, Tapping - Hex Head (#10-32 x 1/2")......1 14 72-3900 Screw, Tapping - Hex Head (#6-32 x 5/8")......1 15 59-1030 59-0430 16 79-6560 17 Screw (1/4-20 x 1/2") 18 Lock Head2 59-1100 59-1010 59-0830 19 Bushing, Control Arm1 20 57-9120 59-1010 22 57-9190 23 Bracket - Governor Control 150 6-011 79-6390 24 25 59-0830 NN10419 26 27 NN10369 201327 28 79-6400 29 Swivel - Throttle Lever......1 30 57-9120 31 59-0720 Screw - Hex. Hd Mag 41 32 NN10410 79-6410 33 79-6420 34 Screw - Self Tapping Hex Hd 10-32 x 1/2".....1 59-1050 35 Plug, Black Nylon - 59/64" Dia.1 37 NN10340 59-1080 38 Guard, Stationary1 39 82-0620 NN10832 41 59-1100 42 Screw, Thread Cutting - Hex Head W/ET (10/32 x 1/2")......2 48 82-0930 Screw, Pan Head - Taptite (Special)4 49 82-1590 Clip, Wire......1 71-6220 55 Screw, Hex Washer Head (1/4-20 x 1/2")1 82-1540 56 71-6080 57

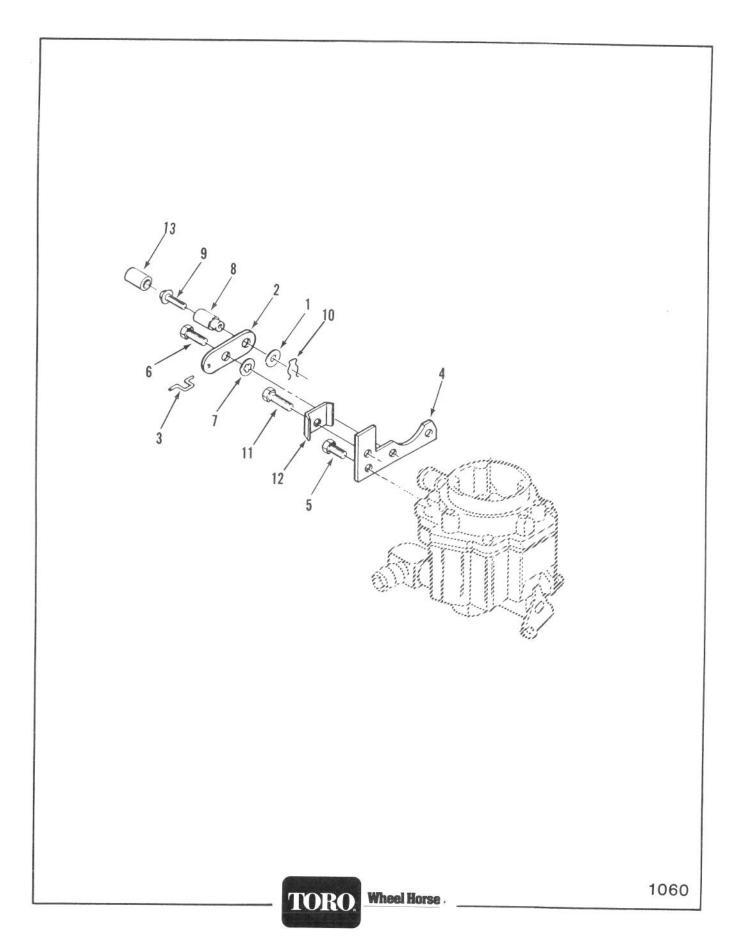


ITEM	PART NUMBER	DESCRIPTION QUANTITY
		Figure 9-11 TORO POWER PLUS STARTER
	70.0570	
1	79-6570	Starter - Solenoid Shift - Code 33AT1
3	79-6580	Screw, Cap Hex Head (5/16-18 x 3-1/2")
4	NN10355	Washer, Lock - IT (5/16")
5	NN10834	Washer (Special) - Outside Mounting Bolt
6	57-9770	Washer, Flat (5/16" Screw) - Inside Mounting Bolt

SECTION 9 - TORO POWER PLUS STARTER

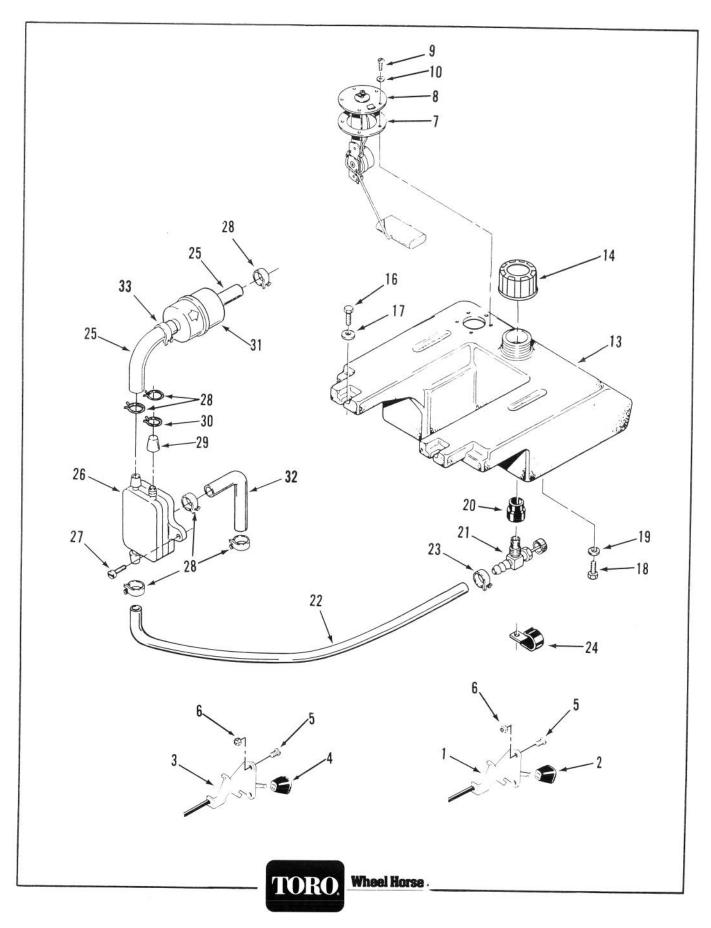


ITEM	PART NUMBER	DESCRIPTION QU	JANTITY
<i>x</i> .		TORO POWER PLUS STARTER COMPONENTS	
1	62-2760	Kit, Hardware - Starter (Includes (2) Solenoid Mtg Screws, 2 Thru Bolts, Armature Shims, Pinion Collar and Retaining Ring)	1
2	62-2720	Kit, Solenoid - Starter (Includes Solenoid and Spring Plunger)	1
3	NN10262	Kit, Bushing - Starter (Includes Rear Cap with Bushing and Front Bushing)	
4	NN-10264	Holder, Brush (Includes Negative Brush)	1
5	NN10263	Kit, Brush - Starter (Includes (2) Negative and (1) Positive Brushes)	
6	NN10266	Kit, Shift Lever - Starter (Includes Lever, Wear Plate and Rubber Plug)	1
7	NN10270	Clutch Assembly, Starter (Includes Pinion Gear)	1
8	NN10271	Seal, Dust	1
9	79-6300	Spring - Brush (Not Illustrated)	2



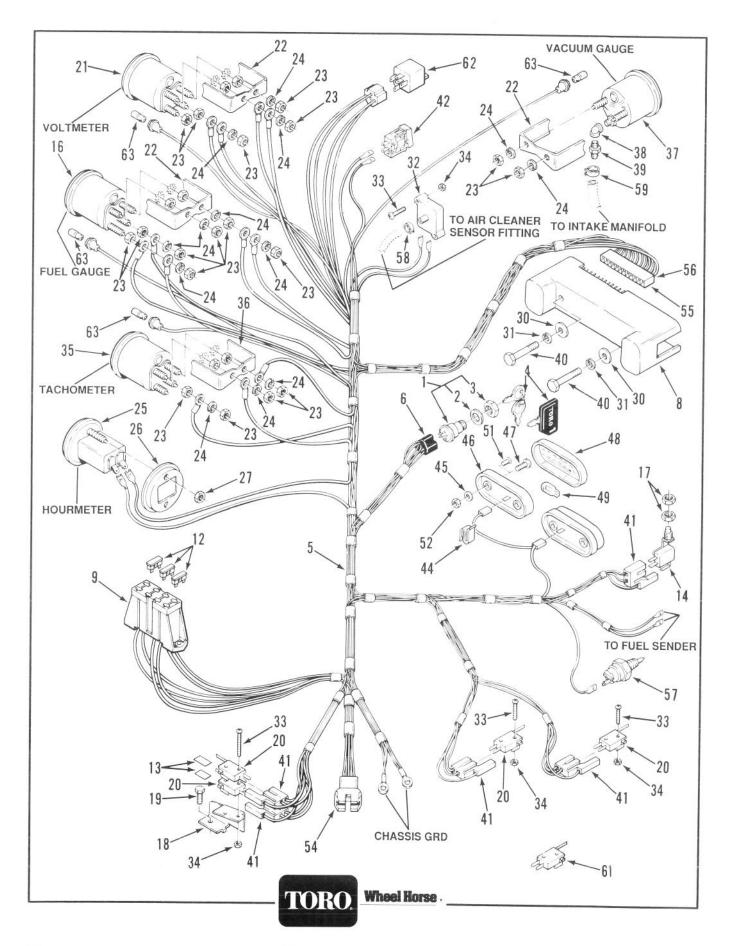
SECTION 10 - TORO POWER PLUS CHOKE LINKAGE

ITEM	PART NUMBER	DESCRIPTION	QUANTITY
I I EIVI	NOMBLIT	DEGOTIM THE CO	
		Figure 10-1	
		CHOKE CONTROL (FRONT PULL)	
1	59-0850	Washer, Flat (#10 Screw)	1
2	59-0460	Lover Choke	
3	NN10231	Link, Choke	1
4	NN10513	Bracket, Choke Cable	1
5	72-3880	Screw, Cap - Hex Washer Head (#10-32x1/4")	
6	59-1020	Corous Shouldor (#10-32y 3/1")	
7	82-1660	Washer, Lock - IT (#10)	1
8	NN10230	Swivel, Choke Lever	1
9	NN10410	Screw, Machine - Hex Head (#6-32x.373)	
10	59-0720	Pin, Cotter	1
11	72-3900	Screw, Tapping - Slotted Hex Washer Head (#10-32x7/8")	1
12	57-9190	Screw, Tapping - Slotted Hex Washer Head (#10-32x7/8")	1
10	NN10830	Plug Cap	



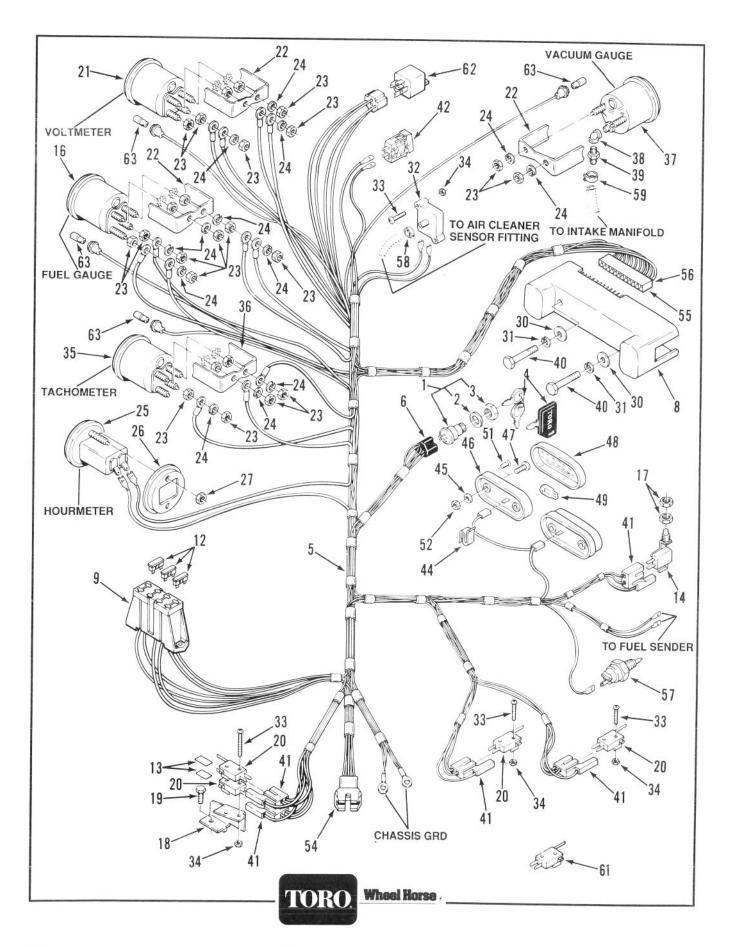
SECTION 10 - TORO POWER PLUS THROTTLE CHOKE AND FUEL CONTROLS

ITEM	PART NUMBER	DESCRIPTION	QUANTITY
I I LIVI	NOMBER	BEGGIIII (14)	
		Figure 10-2	
		THROTTLE CHOKE AND FUEL CONTROLS	
1	115392	Throttle Control	1
2	116454	Knob-Throttle Control	1
3	114027	Choke Control	1
4	116454	Knob-Choke Control	1
5	9107922	Screw #10-24 x 1/2 Black	4
6	915740	Lock Nut #10-24	4
7	113372	Gasket	1
8	113358	Fuel Level Sender	1
9	910807	Screw #10-32 x 1/2	5
10	920079	Lockwasher #10	5
13	114012	Fuel Tank (Includes items 20 & 21)	1
14	55-3570	Fuel Cap	1
16	926697	ST Bolt 5/16-18 x 1	2
17	3256-4	Washer 3/8	2
18	908016	Bolt 5/16-18 x 5/8	3
19	3253-4	Lockwasher 5/16	2
20	104047	Rubber Bushing	1
21	104048	Fuel Shut-Off Valve	1
22	2739	Fuel Line 53 in	1
23	108898	Corbin Clamp	2
24	950154	Hose Clamp 1/2 in. (13 cm) Diameter	2
	105490	Clamp 1 in. (2.5 cm) Diameter	1
25	NN10302	Fuel Line 12 in	2
26	NN10212	Fuel Pump	1
27	59-1050	ST Pan Hd. Screw #10-24 x 5/8	2
28	82-1080	Hose Clamp 1/2	6
29	59-0370	Fuel Fitting Cap	1
30	57-9550	Hose Clamp 7/16	1
31	NN10506	Fuel Filter	1
32	NN10302	Fuel Line 7 in	1
33	71-6220	Clip, Wire	1



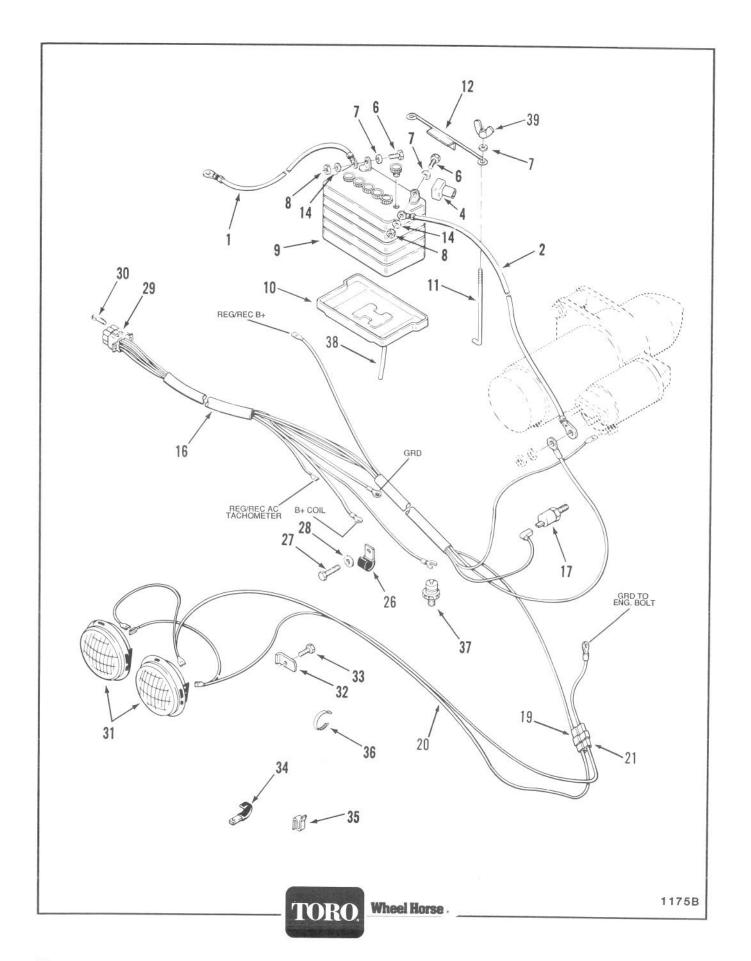
SECTION 11 - ELECTRICAL SYSTEM

ITEM	PART NUMBER	DESCRIPTION	QUANTITY
		Figure 11-1	
		ELECTRICAL SYSTEM	
1	111216	Ignition Switch (w/101884 & 920160)	1
2	920262	Washer 64x 1 1/8 x .015	1
3	101884	Special Nut	1
4	111220	Ignition Key	1
	116738	Padded Ignition Key	
5	78-7080	Wiring Harness Assembly 520-H	1
6	105302	Connector Body - Ignition Switch (Part of 5)	
8	79-2130	Light Circuit Module 520-H	
9	120930	Fuse Body (Part of 5)	
12	114594	Fuse 10 Amp - ATO or ATC	
	109101	Fuse 20 Amp - ATO or ATC	
	NN10277	Fuse 30 Amp - ATO or ATC	
13	111642	Switch Insulator Barrier	
14	114240	Seat Switch	
16	78-0040	Fuel Gauge (Includes item 22)	
17	105805	Special Nut	
18	111488	Switch Support	
19	926671	S.T. Bolt 1/4-20 x 1/2	
20	111332	Interlock Snap Switch	
21	78-0030	Voltmeter (Includes item 22)	
22	114016	Mounting Bracket	
23	915551	Nut #10-32	
24	920079	Lockwasher #10	
25	78-0020	Hourmeter (Includes item 26)	
26	114017	Mounting Bracket	1
27	915962	Nut W/External Lockwasher #8-32	
30	920004	Washer #8 SAE	
31	920078	Lockwasher #8	
32	114270	Air Cleaner Sensor	
33	910948	Screw #4-40 x 3/4	
34	915732	Elast. Nut #4-40	
35	78-0060	Tachometer (Includes item 36) 520-H	
36	114018	Mounting Bracket 520-H	
37	79-2660	Vacuum Gauge (Includes item 22) 520-H	
38	943021	Elbow 520-H	
39	105076	Straight Fitting 520-H	
40	910783	Screw #8-32 x 1 1/2	
41	111498	Connector	
42	113191	Light Switch	
44	3023	Clip-Small	
45	920079	Lockwasher #10 (Optional)	
46	105202	Tail Light Base W/Bulb	
47	910808	Screw #10-32 x 5/8 (Optional)	
48	112564	Taillight Lens	
49	109045	Light Bulb (Auto #194)	2



SECTION 11 - ELECTRICAL SYSTEM

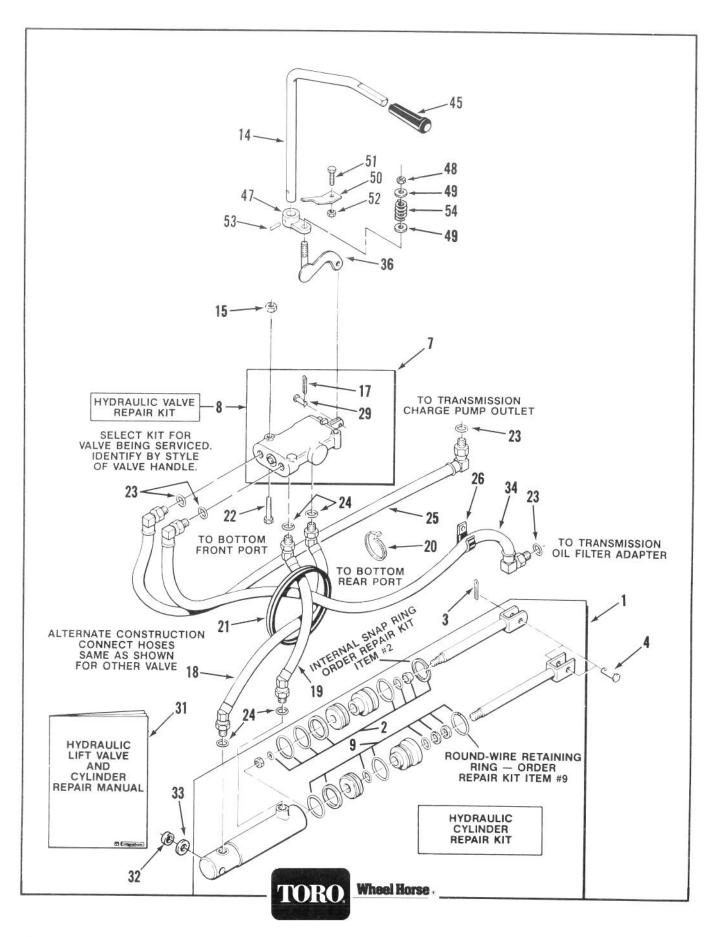
	PART		
ITEM	NUMBER	DESCRIPTION	QUANTITY
		Figure 11-1	
		ELECTRICAL SYSTEM (CONTINUED)	
51	923795	Poprivet 3/16 x .402 Aluminum (Production)	4
52	915551	Nut #10-32 (Optional)	4
54	113119	9-Terminal Connector - Female	
55	114632	12-Terminal Connector - Male	
56	114633	Terminal	12
57	113193	Transmission Oil Temp. Switch 520-H	
58	114767	Clamp 5/16	
59	108898	Corbin Clamp 520-H	
61	115230	Switch 520-HRelay	1
62	116397	Relay	1
63	79-0450	Lamp-Miniature .938" Long	3
55	79-0460	Lamp-Miniature 1.2" Long	



58

SECTION 11 - ELECTRICAL SYSTEM

ITEN 4	PART NUMBER	DESCRIPTION	QUANTITY
ITEM	NUMBER	DESCRIPTION	
		Figure 11-2	
		ELECTRICAL SYSTEM	
4	114210	Cable - Battery Ground (24")	1
1		Cable - Battery (+) to Solenoid (40")	1
2	113925	Terminal Cover	1
4	109553	Bolt 1/4-20 x 3/4	2
6	321-4	Washer	4
7	3256-22	E.S. Nut 1/4-20	5
8	3296-42	Battery - Low Maintenance (280 CCA) 520-H	1
9	115877	Battery - Low Maintenance (260 CCA) 520-H	1
10	106498	Battery Tray	
11	113969	Hook - Battery Hold Down	
12	113010	Battery Hold Down Rod	۱
14	3253-3	Lockwasher 1/4	
16	NN10553	Engine Wiring Harness	۱۱
17	NN10274	High Engine Temp. Switch 520-H	
19	NN10278	2-Terminal Connector - Male	
20	114052	Headlight Harness	
21	109357	2-Terminal Connector - Female	1
26	71-6220	Clip	
27	82-1540	Screw 1/4-10 x 1/2	
28	NN10425	Int. Tooth Washer 1/4	
29	NN10281	9-Terminal Connector - Male	1
30	NN10279	Socket Contact	
31	102881	Headlight	2
32	109459	Clamp	2
33	926671	Bolt Hex 1/4-20 x 1/2 ST	2
34	8830	Clip	1
35	3023	Clip-Small	X
36	100571	Cable Tie	X
37	NN10824	Low Oil Pressure Switch	1
38	114721	Drain Tube 21"	1
39	32103-22	Wing Nut	
40	50.0640	Flhow 45°	



SECTION 12 - HYDRAULIC SYSTEM

ITEM	PART NUMBER	DESCRIPTION	QUANTITY
		Figure 12-1	
		HYDRAULIC SYSTEM 520-H	
		HIDINOLIO OTOTEM 020 TI	
1	119340	Hydraulic Cylinder	1
2	101699	Service Assembly Cylinder Repair Kit	1
3	3272-11	Cotter Pin 1/8 x 1	1
4	932997	Clevis Pin 1/2 x 1/4	1
7	114000	Hydraulic Valve	1
8	109081	Service Assembly Valve Repair Kit	1
9	109088	Service Assembly Cylinder Repair Kit	1
14	117328	Valve Handle	1
15	915661	E.S. Nut 1/4-20	
17	932000	Cotter Pin 1/16 x 1/2	
18	110124	Hose-Valve To Cylinder 14"	1
19	110125	Hose-Valve To Cylinder 9"	1
20	100571	Cable Tie	X
21	106267	Rubber Grommet	1
22	908009	Bolt 1/4-20 x 2	2
23	973370	O-Ring	4
24	973310	O-Ring	4
25	110096	Hose	1
26	8830	Clip - Small	
29	932120	Clevis Pin 1/4 SAE	
31	810242R3	Repair Manual	1
32	110126	Spacer	1
33	1278	Shim Washer	1
34	110504	Hose-Transmission To Valve 29" (73.7 cm)	
36	78-5640	Lift Bar	
45	116634	Grip	1
47	116302	Control	
48	3296-29	E.S. Nut 5/16-18	
49	920008	Washer 5/16 SAE	
50	116305	Control Rod Bracket	1
51	908003	Screw 1/4-20 x 3/4	1
52	915661	E.S. Nut 1/4-20	1
53	933198	Spirol Pin 7/32 x 7/8	1
54	104841	Spring	1

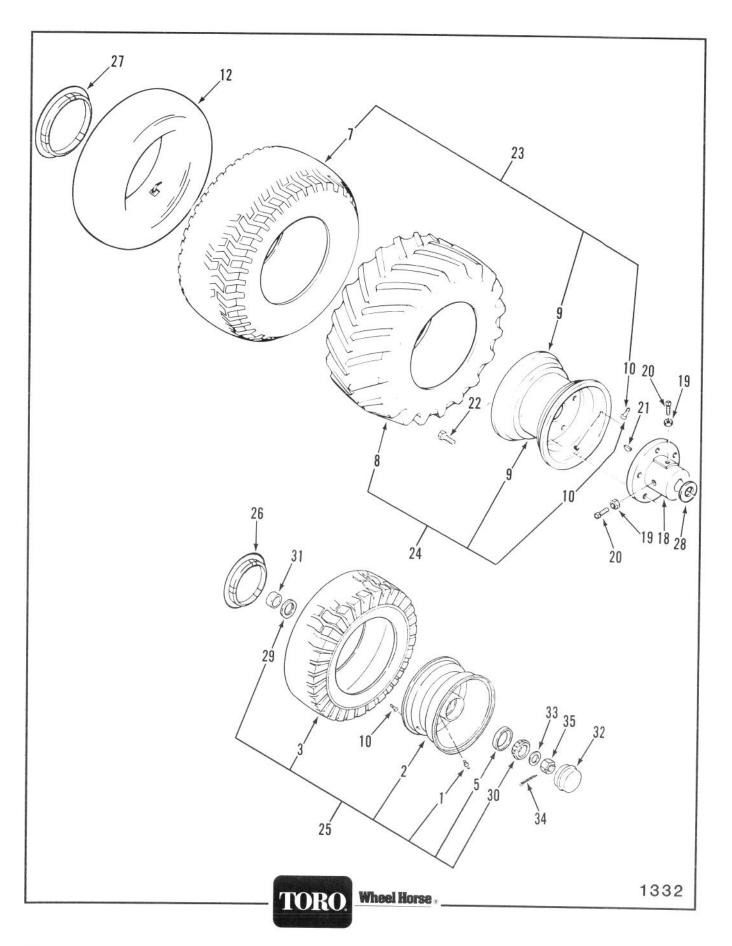


Figure 13-1 Wheels and Tires

SECTION 13 - WHEELS AND TIRES

QUANTITY	DESCRIPTION	PART NUMBER	ITEM
	DEGGT III THEN	NOMBER	I I CIVI
	Figure 13-1		
	WHEELS AND TIRES		
2	Grease Fitting	109500	1
2	Front Wheel (Includes Item 1 & qty. 2 of Item 5)	117287	2
2	Front Tire 16x7.50-8 Turf Trac	116867	3
2	Bearing Cup	112821	5
2	Rear Tire 23 x 10.5-12 Turf Trac	116971	7
	Rear Tire 23 x 8.50-12 Cleat	7607	8
	Rear Wheel 12 x 8.50	110680	9
	Valve Stem	5108	10
2	Rear Tube	109546	12
2	Hub - Rear Wheel 1 1/8" ID	105763	18
4	Jam Nut 3/8-16	915236	19
4	Set Screw 3/8-16x1	909554	20
2	Woodruff Key 1/4x1 3/8	937108	21
10	Lug Bolt	1004	22
2	Rear Wheel & Tire Assy	116970	23
	RH Cleat Wheel & Tire Assy	110934	24
	LH Cleat Wheel & Tire Assy	110933	
	Front Wheel & Tire Assy	117290	25
2	Hub Cap Logo 6"	114427	26
2	Hub Cap Logo 12"	114428	27
	Thrust Washer	106826	28
2	Seal	112822	29
2	Bearing	112823	30
2	Spacer	112824	31
2	Dust Cap	112825	32
2	Washer 3/4 I.D. x 1-1/4 O.D.	920225	33
	Cotter Pin 1/8 x 1/4	932018	34
	Slotted Nut 3/4-16	915035	35

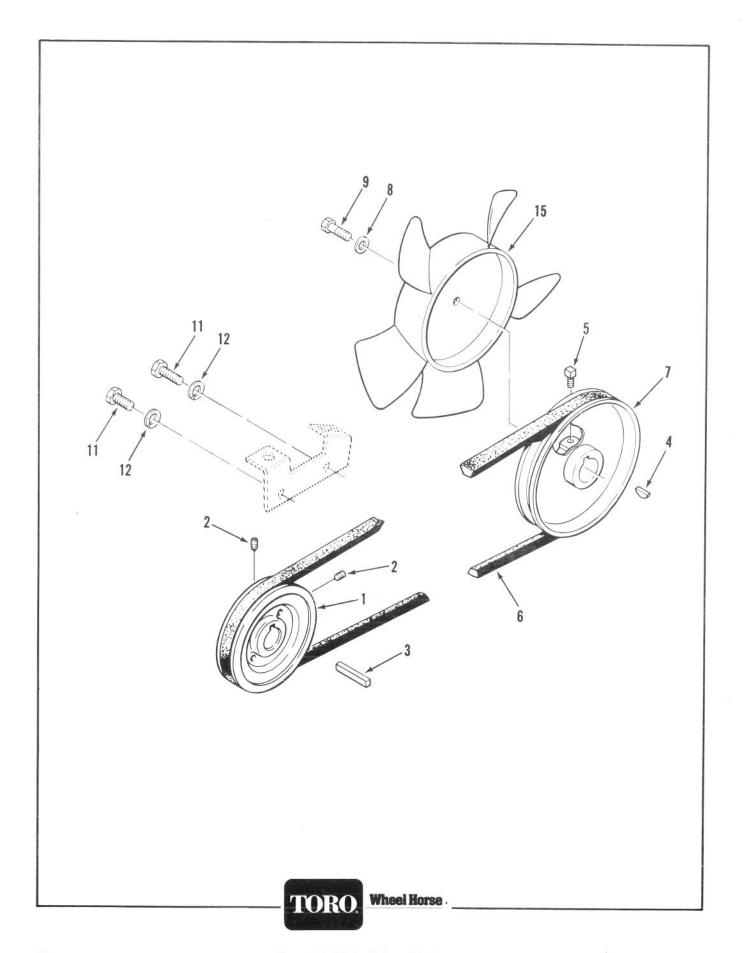


Figure 14-1 Drive Belt and Pulleys

SECTION 14 - DRIVE BELT, PULLEYS AND PTO CLUTCH

	PART		OLIANITITY
ITEM	NUMBER	DESCRIPTION	QUANTITY
		Figure 14-1	
		DRIVE BELT AND PULLEYS	
1	7443	Engine Drive Pulley 520-H	1
2	909862	Set Screw 5/16-18 x 5/16	2
3	105453	Kev 1/4 x 1/4 x 3/4	
4	937089	Woodruff Key 3/16 x 3/4 520-H	
5	909540	Set Screw 5/16-18 x 1/2 Nylok	2
6	114895	Drive Belt 520-H	
7	108316	Transmission Drive Pulley 520-H	
8	103995	Special Washer 9/32 520-H	
9	908002	Eslok Bolt 1/4-20 x 5/8 520-H	1
11	3235-22	Bolt 3/8-16 x 1 520-H	
12	3256-23	Lockwasher 3/8 520-H	2
15	108393	Fan	

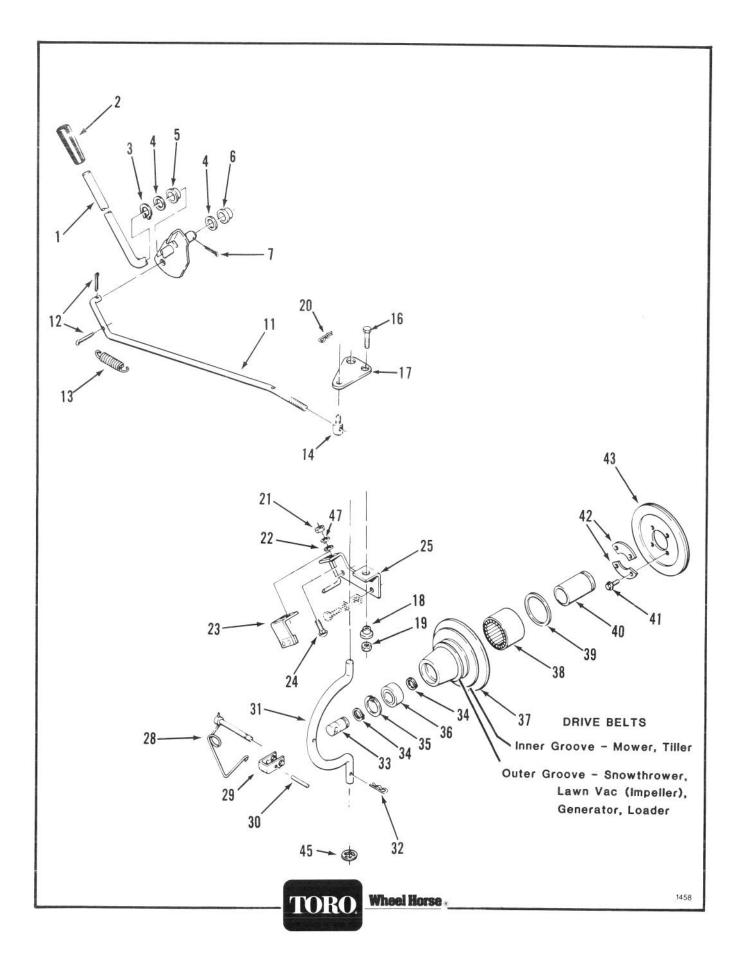
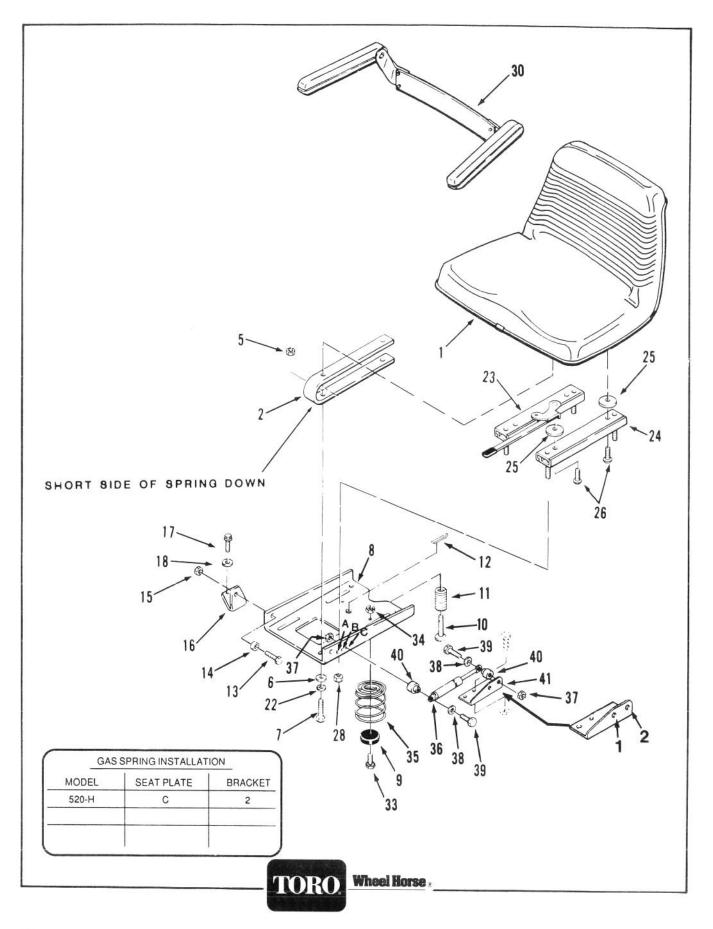


Figure 14-2 PTO Clutch and Control

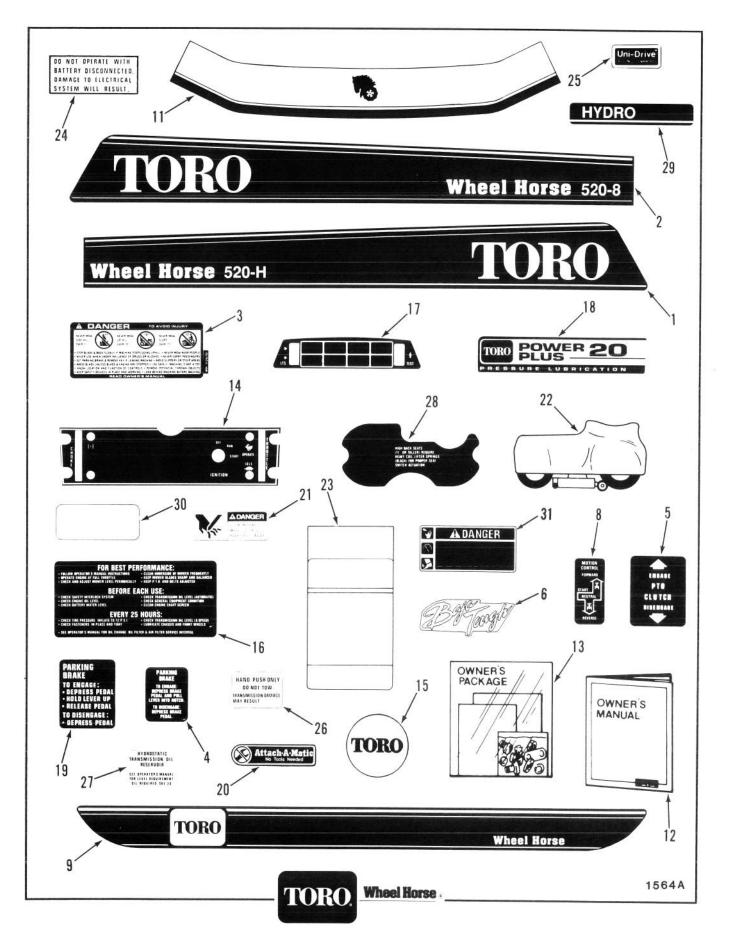
SECTION 14 - DRIVE BELT, PULLEYS AND PTO CLUTCH

ITEM	PART NUMBER	DESCRIPTION	QUANTITY
		Figure 14-2	
		PTO CLUTCH AND CONTROL	
		FTO CECTOTIAND CONTINCE	
1	111233	PTO Clutch Lever	1
2	9038	Grip	1
3	32151-11	Grip Ring	1
4	3765	Shim Washer	
5	5666	Nyliner Bushing	1
6	5983	Bushing	1
7	3272-10	Cotter Pin 1/8 x 3/4	1
11	111052	PTO Clutch Rod	1
12	3272-10	Cotter Pin 1/8 x 3/4	2
13	103125	Spring	1
14	110656	Trunnion	1
16	323-7	Bolt 3/8-16 x 1 1/4	
17	110669	PTO Plate	
18	104859	Spacer	1
19	3296-39	E.S. Nut 3/8-16	
20	933505	Hairpin Cotter	
21	915234	Jam Nut 1/4-20	
22	3256-22	Washer 1/4 SAE	
23	110665	PTO Brake Assembly	1
24	900015	Carriage Bolt 1/4-20 x 3/4	2
25	113874	Engine Bracket	1
28	111314	Locking Pin	1
29	113107	Clevis	
30	933274	Spirol Pin 5/32 x 1-3/8	1
31	113108	PTO Housing Rod	1
32	933506	Hairpin Cotter	
33	102872	Stub Shaft	1
34	936125	Snap Ring 3/4 External	2
35	936032	Snap Ring 1 3/4 Internal	
36	109842	Ball Bearing	
37	103478	Pulley Housing	1
38	106769	Needle Bearing	
39	6663	Seal	
40	6658	Bearing Race	1
41	908002	Nylok Bolt 1/4-20 x 5/8	
42	6659	Retainer	2
43	114881	Clutch Plate & Facing	1
45	106695	Push-On Ring	
17	3253-3	Lock Washer 1/4	



SECTION 15 - SEAT

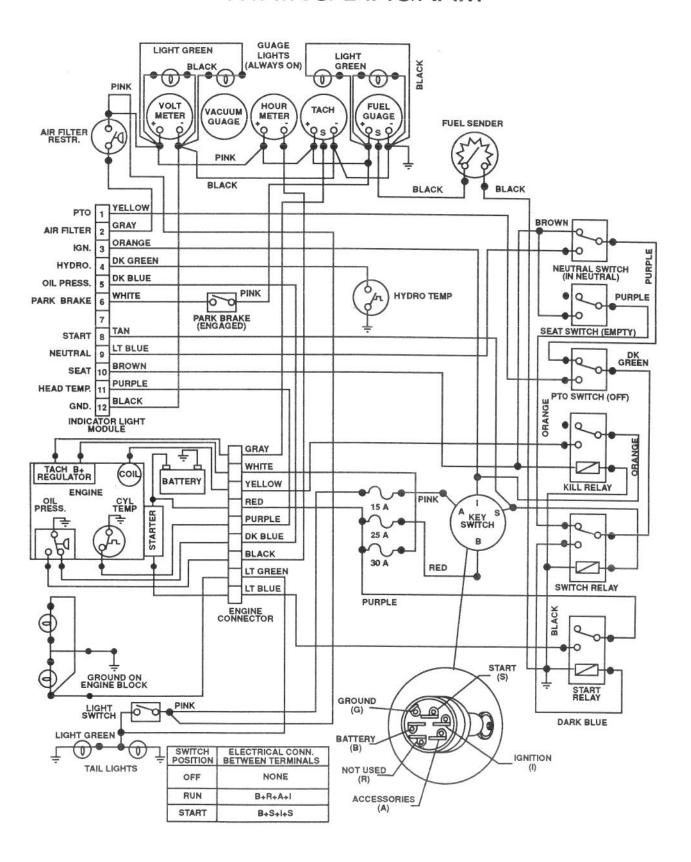
ITEM	PART NUMBER	DESCRIPTION	QUANTITY
11 = 111	,,,,,,,,,,,,,,,,,,,,,,,,,,,,,,,,,,,,,,,		
		Figure 15-1	
		SEAT	
1	113985	Seat	1
2	114263	Seat Spring	2
5	915112	Nut 5/16-18	4
6	3256-23	Washer 5/16 SAE	
7	908018	Bolt 5/16-18 x 7/8	4
8	112478	Seat Pivot Plate	1
9	108889	Bumper	2
10	106449	Pin	1
11	114267	Spring	1
12	3272-6	Cotter Pin 3/32 x 3/4	1
13	908018	Bolt 5/16-18 x 7/8	2
14	105503	Bushing	2
15	3296-29	E.S. Nut 5/16-18	2
16	112744	Pivot Bracket RH	1
10	112745	Pivot Bracket LH	
17	913464	ST Bolt 5/16-18 x 7/8	4
18	920008	Washer 5/16 SAE	4
22	3253-4	Lockwasher 5/16	
23	114264	Adjuster RH (With Latch)	
24	114265	Adjuster LH	
25	109989	Nylon Spacer	4
26	910865	Screw 5/16-18 x 3/4	4
28	915112	Eslok Nut 5/16-18	
30	112293	Armrest Kit	
33	908019	Bolt 5/16-18 x 1	
34	3296-29	E.S. Nut 5/16-18	
35	114496	Seat Lifter Spring - Black	
36	114343	Gas Spring	
37	3296-42	E.S. Nut 1/4-20	2
38	3256-22	Washer 1/4 SAE	2
39	321-8	Bolt 1/4-20 x 1/-1/4	2
40	114344	Spacer	2
40	114045	Gas Spring Bracket	



SECTION 15 - DECALS

ITEM	PART NUMBER	DESCRIPTION	QUANTITY
		Figure 15-2	
		DECALS	
1	117502	Decal-Hood RH 520-H	X
2	117503	Decal-Hood LH 520-H	X
3	112670	Decal-Danger	1
4	111510	Decal-Parking Brake	
5	111960	Decal-PTO Clutch	
6	78-7610	Decal-"Baja Touph"	1
8	113910	Decal-Motion Control	
9	117760	Decal-Rear Fender	
11	117509	Decal-Front Hood	
12	810729R1	Operator's Manual-Tractor 520-H	X
13	807158	Loose Parts Package 520-H	X
14	119230	Decal-Front Panel	
15	118530	Decal-TORO Nameplate	
16	116544	Decal-Rear Hood	
17	78-8350	Decal-Indicator Lights 520-H	
18	118560	Decal-TORO Power Plus	1
19	116445	Decal-Parking Brake	1
20	115197	Decal-Attach-O-Matic	1
21	116235	Decal-Danger	
22	802695	Plastic Tractor Cover	X
23	115398	Decal-Maintenance	
24	111926	Decal-Electrical System	
25	104955	Decal-Unidrive	1
26	116446	Decal-Do Not Tow 520-H	1
27	112679	Decal-Transmission Oil	1
28	114296	Decal-Seat Lifter	1
29	117511	Decal-Hydro 520-H	1
30	112403	Decal-Vin Tag Overlay	1
31	79-0370	Decal-Danger	1
	Not Illustrated		
	117242	Decal-Made in USA	1

WIRING DIAGRAM



MAINTENANCE RECORD

Date					
			-		
	-				

Compliance with Radio Interference Regulations Certified.
Certifie Conforme au Reglement sur le Brouillage Radioelectrique.

MAINTENANCE RECORD

MAINTENANCE RECORD							
Date							
							Þ
76.5							
*							
	24						
			ations Cartified				